



Co-product market report

September 2022

mla.com.au



Beef Co-products

Beef offal prices in August were softer across most items while head meat, cheek meat and tendons were firmer.

Table 1: Beef co-product prices

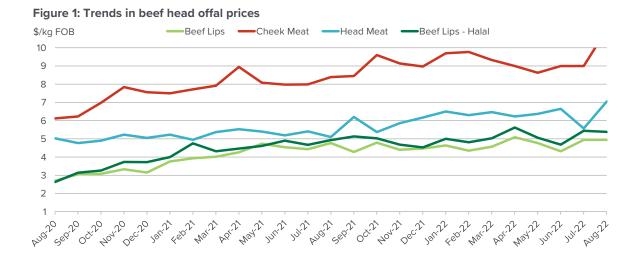
	Average (Aug Data)	Range	Responses	Monthly Change	Annual Change
Beef Lips	\$4.95	\$1.64	3	0.3%	4.0%
Beef Lips - Halal	\$5.38	\$1.50	5	-1.0%	9.2%
Cheekmeat	\$11.00	\$9.00	3	22.2%	31.1%
Cheekmeat - Halal	\$9.66	\$5.70	4	-2.0%	7.6%
Diap. Membrane	\$6.70	\$9.95	5	-7.8%	6.1%
Hc Tripe	\$7.67	\$1.50	3	-0.4%	14.4%
Hc Tripe - Halal	\$7.53	\$1.20	4	-1.8%	-2.2%
Headmeat	\$7.05	\$0.70	2	26.6%	38.2%
Headmeat - Halal	\$6.06	\$1.93	3	-0.7%	16.5%
Heart	\$2.84	\$0.60	3	-2.1%	-15.0%
Heart - Aorta	\$9.90	\$4.20	2	8.4%	14.8%
Heart - Aorta - Halal	\$16.03	\$15.70	3	67.9%	94.3%
Heart - Halal	\$3.81	\$2.47	5	13.4%	8.7%
Kidneys- Halal	\$1.98	\$1.30	3	36.8%	30.1%
Ligamentum	\$3.61	\$2.90	5	-4.6%	-6.1%
Liver	\$1.69	\$0.30	3	-4.3%	-5.9%
Liver - Halal	\$2.54	\$3.30	5	29.4%	33.0%
Lungs	\$2.00	\$0.40	2	-38.5%	-39.8%
Lungs - Halal	\$4.80	\$0.50	3	1.6%	9.7%
Omasum	\$8.47	\$4.00	3	8.1%	21.2%
Omasum - Halal	\$9.17	\$5.00	3	-3.2%	26.4%
Rum.Pill - Halal < 500	\$3.77	\$0.70	3	8.4%	-41.1%
Rum.Pill - Halal > 500 < 700	\$7.23	\$3.30	3	9.6%	-17.8%
Rum.Pill - Halal > 700	\$10.97	\$2.40	3	-10.1%	-13.6%
Rum.Pill < 500	\$4.90	\$1.70	3	10.1%	-12.7%
Rum.Pill > 500 < 700	\$8.46	\$1.70	3	9.2%	-3.6%
Rum.Pill > 700	\$11.32	\$2.47	3	-2.3%	-14.8%
Tail	\$12.60	\$2.80	3	-11.5%	-31.2%
Tail - Halal	\$15.01	\$6.05	5	-4.3%	-10.2%
Tendons	\$11.15	\$0.70	2	12.6%	44.7%
Tendons - Halal	\$12.30	\$0.40	2	-1.2%	
Thickskirt	\$10.55	\$2.55	3	-0.4%	1.1%
Thickskirt - Halal	\$9.83	\$3.72	4	-1.3%	8.3%
Thinskirt	\$10.72	\$2.80	3	2.7%	12.6%
Thinskirt - Halal	\$10.26	\$2.85	4	-3.1%	11.2%
Tongue Root Fillet	\$6.28	\$0.25	2	-12.4%	-5.6%
Tongue Root Meat - Halal	\$3.51	\$1.59	4	-2.2%	-11.4%
Tongue SW	\$16.65	\$2.94	3	-13.2%	-37.4%
Tongue SW - Halal	\$21.33	\$13.00	3	12.7%	-28.3%
Tripe Pieces	\$2.41	\$0.19	4	1.8%	6.3%
<u> </u>	·	·			

Price quoted is average price reported in \$/kg FOB Australian port.

Head offal

Head meat averaged \$7.05/kg which was \$1.95/kg higher year-on-year and \$1.48/kg above last month. Cheek meat was \$2.61/kg dearer than year-ago levels, averaging \$11.00/kg, up \$2.00/kg month-on-month.

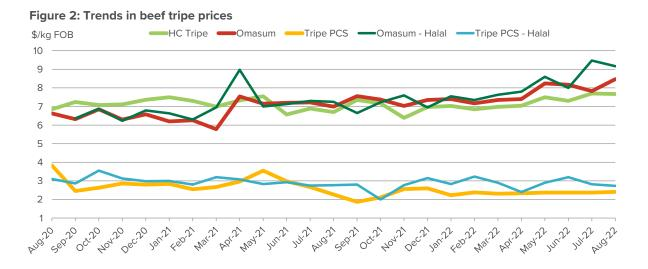
Lip export prices to the US and Mexico firmed 1¢/kg month-on-month, averaging \$4.95/kg to be 18¢/kg up on last year. Halal lips averaged \$5.38/kg to be 45¢/kg firmer than August 2021 but 6¢/kg lower than last month.



Beef offal trends

Omasum firmed 64¢/kg from last month, to average 8.47/kg, up 1.48/kg from year-ago prices. Halal omasum averaged 9.17/kg, up 1.92/kg year-on-year but 30¢/kg softer month-on month.

Halal tripe pieces averaged \$2.73/kg down 4¢/kg year-on-year and 9¢/kg lower than last month. Non-halal tripe pieces averaged \$2.41/kg to be 14¢/kg firmer year-on-year. Honeycomb tripe averaged \$7.67/kg to be 97¢/kg above year ago prices and 3¢/kg down on last month.

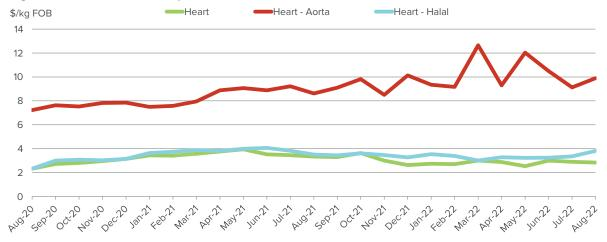


Beef offal trends continued...

Aorta firmed to average \$9.90/kg up 77¢/kg month-on-month and was \$1.28/kg above the August 2021 price.

Heart prices were down slightly from last month, averaging \$2.84/kg, to be 50 ¢/kg below year-ago levels and 6 ¢/kg below the July price. Halal hearts averaged \$3.81/kg, firming 45 ¢/kg month-on-month and up 30 ¢/kg from August 2021.

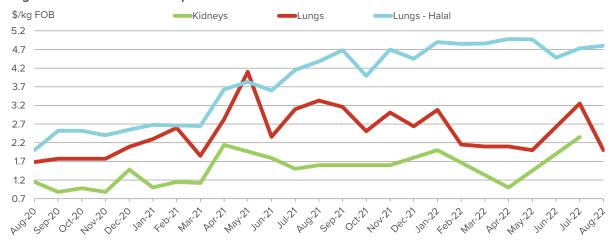
Figure 3: Trends in beef offal prices



Kidneys were not reported this month.

Halal lungs averaged \$4.80/kg, up 42¢/kg year-on-year and 7¢/kg higher than last month. Non-halal lungs returned \$2.00/kg to be \$1.33 below August 2021.

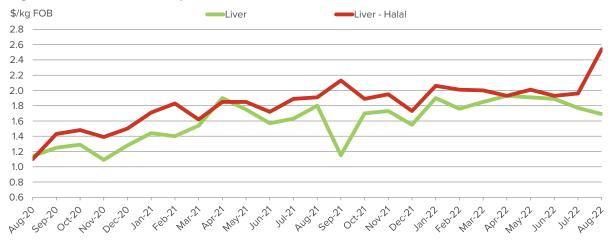
Figure 4: Trends in beef offal prices



Beef offal trends continued...

Liver prices averaged \$1.69kg, down 8¢/kg month-on-month and 11¢/kg softer than year-ago levels. Halal livers were 58¢/kg up on last month's price to average \$2.54/kg up 63¢/kg on last year prices.

Figure 5: Trends in beef offal prices



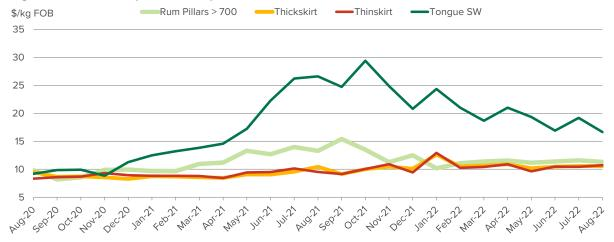
Japanese and Korean Offals

Tongue prices were \$2.54/kg below July to average \$16.65/kg and were \$9.95/kg below year-ago levels.

Thick skirt was 11¢/kg firmer year-on-year but 5¢/kg lower than last month, averaging \$10.55/kg. Thin skirt averaged \$10.72 to be 28/kg above last month and \$1.19/kg firmer year-on-year.

Rumen pillars eased with heavy weight product averaging \$11.32/kg, down 27¢/kg month-on-month but \$1.97/kg lower than August 2021 levels.

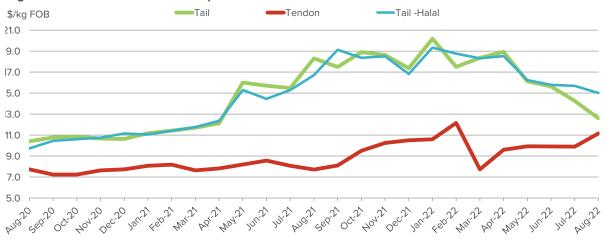
Figure 6: Trends in Japanese offal prices



Tails and Tendons

Tail prices fell \$1.65/kg from last month, averaging \$12.60/kg, to be \$5.71/kg below year-ago levels. Halal tails averaged \$15.01/kg, down 68¢/kg from last month and \$1.70/kg below year-ago prices. Tendons averaged \$11.15/kg to be \$3.44 higher year-on-year and \$1.25/kg up from last month.

Figure 7: Trends in tail and tendon prices



Sheep Co-products

Sheep offal prices were mixed this month.

Table 2: Sheep co-product prices

	Average (Aug Data)	Range	Responses	Monthly Change	Annual Change
Heart Sheep - Halal	\$5.85	\$3.45	3	10.9%	42.2%
Kidneys Sheep - Halal	\$4.72	\$3.85	3	-11.4%	-27.0%
Liver Sheep - Halal	\$2.85	\$2.25	3	0.9%	40.7%
Runners Lamb	\$7.10	\$0.20	2	3.6%	11.2%
Runners Sheep	\$6.10	\$0.20	2	4.3%	18.8%
Tripe Sheep - Halal	\$2.45	\$0.10	2	-14.0%	-55.9%

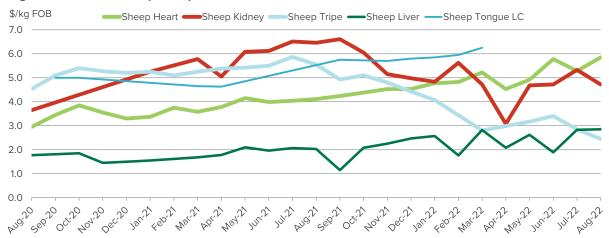
 $\label{price} \mbox{Price quoted is average price reported in \$/kg FOB Australian port and runners as \$/piece.}$

Sheep offal

Sheep hearts averaged \$5.85/kg, up 57¢/kg month-on-month and \$1.74/kg dearer than year-ago levels. Sheep kidneys were reported at \$4.72/kg which was 61¢/kg below the July average and \$1.74 down year-on-year. Sheep liver averaged \$2.85/kg to be 2¢/kg firmer month-on-month and 82¢/kg higher than August 2021.

Sheep tripe averaged \$2.45/kg to be \$3.10 down from August 2021 and 40¢/kg below last month. Long cut tongues were not reported.

Figure 8: Trends in sheep offal prices



Lamb runners averaged \$7.10/piece firming 72¢/piece year-on-year and 25¢/piece up from July while sheep runners were reported at 6,10/piece, up 25¢/piece month-on-month and up 97¢/piece year-on-year.

Figure 9: Trends in runner prices



Pharmaceutical products

Pharmaceutical products remained steady.

Table 3: Pharmaceutical prices

	Average (Aug Data)	Range	Responses	Monthly Change	Annual Change
Foetal Blood	\$616.67	\$20.00	3	0.5%	21.7%
Gall Concentrated	\$28.00	\$4.00	2	0.0%	15.5%

Price quoted is average price reported in \$/kg FOB Australian port and foetal blood \$/litre EXW

The average foetal calf blood price has firmed \$109.67/litre year-on-year to average \$616.67/litre, which was \$3.34/litre up from last month.

Figure 10: Trends for foetal blood prices



Concentrated gall averaged \$28/kg to be \$3.75/kg up on August 2021 price and even month-on-month.

Figure 11: Trends for concentrated gall prices



Rendered products

Rendered products remained buoyant while tallow prices remain very strong based on biofuel demand from Singapore and the USA.

Table 4: Rendered product prices

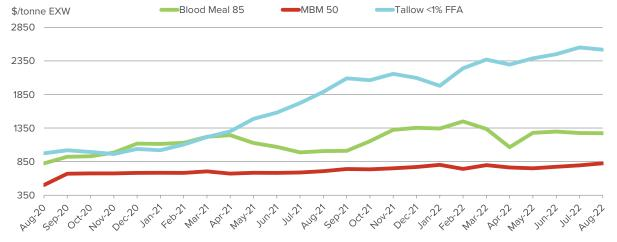
	Average (Aug Data)	Range	Responses	Monthly Change	Annual Change
Bloodmeal 85	\$1,273.33	\$280.00	3	-0.2%	26.5%
MBM 50	\$825.00	\$200.00	5	3.8%	16.5%
MBM 50 Sheep	\$2,252.50	\$95.00	2	1.2%	76.0%
Tallow Ined.<1FFA	\$2,516.67	\$320.00	3	-1.3%	33.2%
Tallow Ined.<2FFA	\$2,353.33	\$270.00	3	-6.5%	34.9%
Tallow Ined.<4FFA	\$2,365.00	\$270.00	2	-0.1%	40.5%

Price quoted is average price reported ex works \$/tonne.

The price for 50% protein MBM firmed \$30/tonne from last month, averaging \$825/tonne which was \$117/tonne above August 2021 levels. Blood meal averaged \$1273/tonne, up \$266/tonne compared with last year's price but \$3/tonne softer month-on-month.

Tallow prices remain firm, with the price for 1% FFA tallow averaging \$2517/tonne, up \$627/tonne from August 2021 but \$33/tonne below last month's price.

Figure 12: Trends in rendered co-product prices



Hides

The hide market remained steady but subdued on the back of lower production however the sentiment amongst many tanners for the second half of 2022 is hide & leather markets will remain soft.

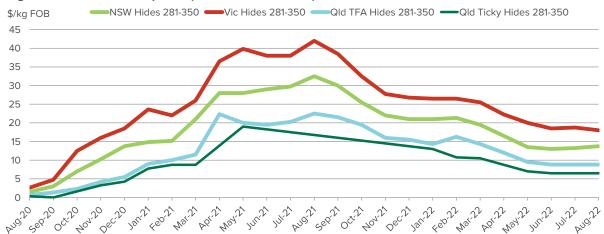
Table 5: Hide prices

	Average (Aug Data)	Range	Responses	Monthly Change	Annual Change
Hides NSW 141- 180	\$3.00	\$0.00	2	0.0%	-53.8%
Hides NSW 181 - 220	\$4.75	\$0.50	2	0.0%	-63.5%
Hides NSW 221 - 280	\$8.00	\$1.00	2	0.0%	-64.0%
Hides NSW 281 - 350	\$13.75	\$4.50	2	3.8%	-57.7%
Hides NSW 351 Up	\$20.75	\$4.50	2	5.1%	-51.2%
Hides QLD TFA 281 - 350	\$8.83	\$4.50	3	0.0%	-60.7%
Hides QLD TFA 351 Up	\$13.17	\$5.50	3	-1.2%	-56.8%
Hides QLD Ticky 281 - 350	\$6.50	\$5.00	2	0.0%	-71.1%
Hides QLD Ticky 350 Up	\$10.50	\$5.00	2	-4.5%	-65.6%
Hides VIC 141-180	\$4.00	\$0.00	2	0.0%	-57.9%
Hides VIC 181-220	\$7.00	\$0.00	2	0.0%	-65.0%
Hides VIC 221 - 280	\$12.00	\$2.00	2	2.1%	-59.1%
Hides VIC 281-350	\$18.00	\$2.00	2	-4.0%	-57.1%
Hides VIC 351 Up	\$26.00	\$2.00	2	0.0%	-49.7%

Price quoted is average price reported for ex works \$/each.

Local prices for hides were steady across the board and remain under strong downward pressure.

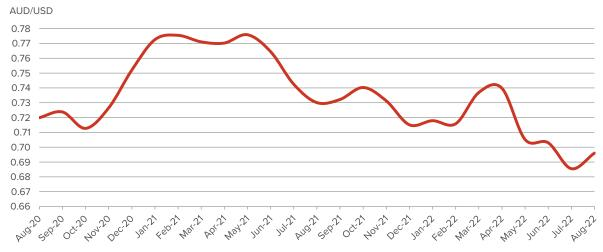
Figure 13: Trends in hide prices (East Coast Ex Works)



Currency exchange

The Australian dollar opened the month at 69.56US¢ and traded at relatively steady levels before a rally midmonth before closing at 69.02US¢ to average 69.60US¢, up 1.05US¢ month-on-month, and down 3.41US¢ from August 2021.

Figure 14: AUD /USD Foriegn Exchange



Source: Reserve Bank Australia

Export statistics



To access the latest co-products statistics please click here:



For more information:

Please call Ripley Atkinson on 02 9463 9372 or ratkinson@mla.com.au

This report is produced from a monthly MLA survey of approximately 25 processors across Australia, collating average prices and analysing trends on a range of co-products items



Market Information Meat & Livestock Australia

Ph: 02 9463 9372 Fax: 02 9463 9220

Email: marketinfo@mla.com.au www.mla.com.au/prices-markets

Published by Meat & Livestock Australia Limited ABN 39 081 678 364 September 2022

©Meat & Livestock Australia Limited 2017

MLA makes no representations as to the accuracy of any information or advice contained in this publication and excludes all liability, whether in contract, tort (including negligence or breach of statutory duty) or otherwise as a result of reliance by any person on such information or advice.

Free to MLA members Terms and Conditions