





Hong Kong SAR, China

Hong Kong SAR (Special Administrative Region) is a unique market, with its comparatively wealthy local population, large tourist visitor population, relatively low market access barriers and its traditional role as a regional re-export hub.

Challenges and opportunities in Hong Kong for Australian red meat:

- Hong Kong demand for premium chilled beef and lamb, of which Australia is a key supplier, in both highend retail and foodservice sectors is expected to remain robust.
- However, it is anticipated there will be increased competition from a larger number of suppliers and in all segments of the market.
- Hong Kong consumers are expected to become more value-conscious in their purchase decisionmaking as Hong Kong's economy and consumer confidence are impacted by several factors, including China's growth slowdown.
- As China implements its food importing and food safety management policy reforms in coming years, Hong Kong's role as a re-export hub will likely change.
- Australia-Hong Kong Free Trade Agreement (A-HKFTA) negotiations officially commenced in May 2017. Although Hong Kong is one of the world's most open markets, Australia is seeking to formalise the current tariff-free arrangement for Australian red meat and livestock imports, as well as progressing market access for a number of co-products where there is currently no agreed certification.



7.4 7.6 in 2017 in 2021

In million
Source: BMI Research, 2017 estimate & 2021 projection

Households earning
US\$15000+ p.a.

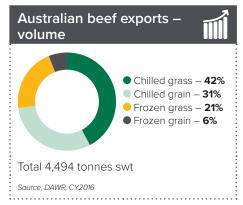
2.2 2, in 2017 in 2

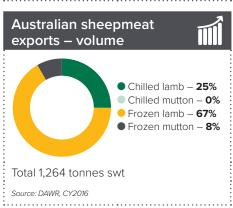
In million

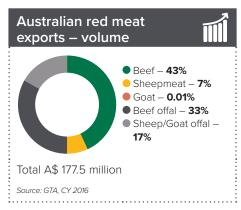
Source: BMI Research, 2017 estimate & 2021 projection

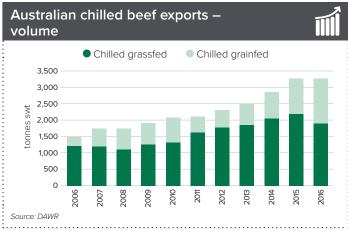
Households earning
US\$35000+ p.a.

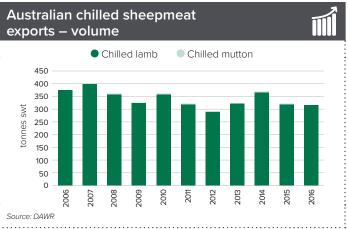
1.2
in 2017
In million
Source: BMI Research, 2017 estimate & 2021 projection











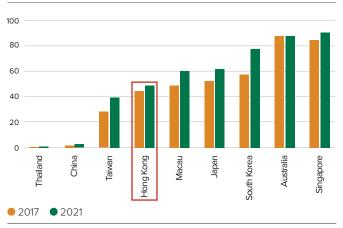
© Meat & Livestock Australia, 2017. ABN 39 081 678 364. MLA makes no representations as to the accuracy of any information or advice contained in MLA's Market snapshot and excludes all liability, whether in contract, tort (including negligence or breach of statutory duty) or otherwise as a result of reliance by any person on such information or advice. All use of MLA publications, reports and information is subject to MLA's Market Report and Information Terms of Use. Please read our terms of use carefully and ensure you are familiar with its content.

Consumers



Hong Kong's population is currently 7.4 million. It is among the
world's most densely populated cities and the region's most
affluent. This includes around 2% of wealthy expatriates, many
working in the financial services sector.

Percentage of households earning >U\$35,000 p.a.



Source: BMI Research, 2017 estimate and 2021 forecast

- Hong Kong's traditional food style reflects China's southern cuisines. But its long history as a regional trade center, British colonial influence and large international tourism in-flows makes consumers more receptive to international foods and flavours.
- Hong Kong diets have traditionally been dominated by seafood, pork and poultry due to local production, versatility and price. But beef and lamb are forecast to see stronger yearon-year sales growth than other proteins, driven by a growth in demand for cuisines that utilize red meat, such as western, Japanese, Korean, Northern and Eastern Chinese.

Hong Kong, Sales, U\$mn, % Growth Y-O-Y

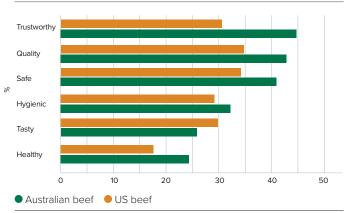
	1	
	2017	2021
Beef	6.6	8.2
Lamb	4.9	7.0
Other meats & preparations	5.4	7.6
Shellfish & preserved fish	3.8	5.7
Poultry	3.8	5.6
Fish & fish products	3.4	5.1
Pork	2.2	3.3
Bacon & ham	-2.5	2.6
Other preserved, processed fish & seafood	0.5	0.4

Source: BMI Research, 2017 estimate and 2021 forecast

- Food safety is a prominent consideration for shoppers, with media coverage of problems contributing to growing demand for natural and organic foods with traceable provenance, particularly in categories such as meat.
- Overall consumer confidence is expected to weaken with a rise in the cost of living and lower tourist in-flows. However, the high-end retail and foodservice sectors are less sensitive to such trends, with value growth in premium and specialised food products and services forecast to continue.
- Despite an ageing population and decreasing household size, these wealthy, urbanised and technologically proficient consumers will spend more on premium, specialised propositions such as convenience and functional foods (Source: BMI Research).

 While awareness of Australian beef isn't quite as high as US beef, Australian beef is highly regarded by those who have consumed it, especially when it comes to trust, quality and safety.

Hong Kong consumer perceptions of Australian & US beef



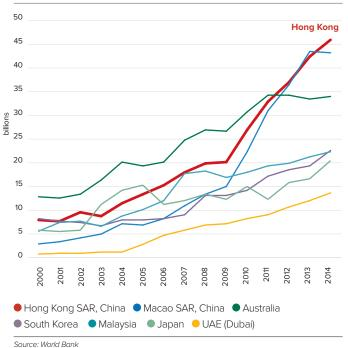
Source: MLA Report, Understanding of Hong Kong Beef Market, 2013

Foodservice



- Hong Kong has a large, well-developed foodservice sector, thanks in large part to its significant tourist visitor numbers.
 Hence, a significant proportion of red meat in the region is consumed by visitors.
- Similarly, a significant source of neighboring Macau's red meat import demand comes from the foodservice sector serving tourists who visit the casinos.

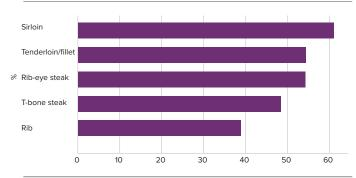
International tourism receipts (U\$) - Hong Kong



- Although tourist arrivals from Mainland China are expected to continue falling in coming years, tourism promotion will likely see more visitors from North Asia and ASEAN.
- Australian beef and lamb can be found in a wide variety of foodservice channels in the mid- to high-end range. When consumers want a premium red meat experience, they tend to enjoy it at steakhouses and western and Japanese restaurants, where product provenance is more prominent.

 MLA estimates that around 25% of Australian chilled beef and around 80% of frozen beef is sold through the foodservice sector. For Australian chilled lamb, the bulk (around 70%) is destined for the foodservice sector, as is the majority of Australian frozen sheepmeat.

Hong Kong diners' preferred beef cuts when dining out (Top 5)



Source: MLA Report, Understanding of Hong Kong Beef Market, 2013

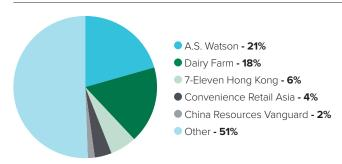


Retail



 Hong Kong's grocery retail sector is highly developed and very competitive due to the region's small population and increasing availability of cheaper food products from neighboring markets.

Hong Kong Grocery Retail Market Share, 2017

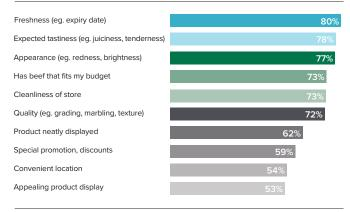


Source: IGD, 2017 estimate

- The majority (around 75%) of Australian chilled beef, and around a third of Australian chilled lamb, is sold through retail channels (MLA estimates).
- Online grocery shopping penetration levels remain low, as a high population density makes local smaller format stores more convenient for busy working shoppers and the elderly.

- Hong Kong consumers are cosmopolitan and sophisticated, reflected in the growing presence of food halls, gourmet and specialist stores. 'Premiumisation' is a major driver of retail growth, as is growing demand for healthier, more innovative value-added food propositions, such as ready-made and frozen foods (Source: BMI Research).
- When it comes to buying beef, freshness, appearance and expected taste are the top considerations.

Hong Kong consumer Top 10 beef purchase considerations



Top 2 Box: Extremely+Very Important; Base n=605 Source: MLA Report, Understanding of Hong Kong Beef Market, 2013

Trade issues



- Imported food products, including meat, are expected to continue to account for at least 95% of the food consumed in Hong Kong (Source: BMI Research).
- Hong Kong has been an important regional re-export hub, particularly for frozen meat.
- In recent years, Hong Kong frozen red meat import volumes have seen more volatility and declines, as market access conditions in neighboring countries have changed.
- With China's meat market opening up to more suppliers and importing policy reforms to be implemented in coming years, Hong Kong's role in meat re-exporting may change.
- The 29km-long Hong Kong–Zhuhai–Macau Bridge, due to open late 2017, will connect Hong Kong, Macau and mainland China. This area will become an important economic hub along the Maritime Silk Road, part of China's Belt and Road Initiative.

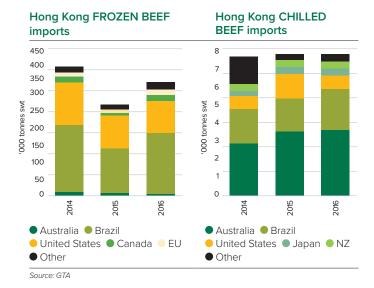
Other suppliers



Beef

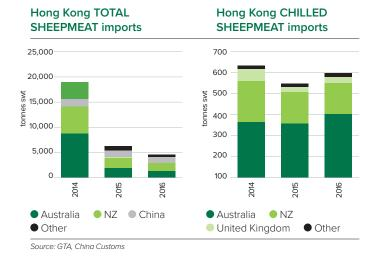
- Of Hong Kong's total frozen beef imports in 2016 (totalling 350,998 tonnes swt), Brazil supplied more than half (56%) followed by the US (27%), with Australia supplying a small quantity (1,219 tonnes swt).
- Despite a small share, imports from EU countries are growing, intensifying competition.
- In 2016, Hong Kong imported a total of 7,949 tonnes of chilled beef valued at more than A\$182m, with Australia the largest supplier (46% volume share), followed by the US (29%) and Brazil (10%).

Japan's 5% volume share accounts for 17% of the value share, largely underpinned by highly marbled Wagyu beef products.



Sheep and Goat Meat

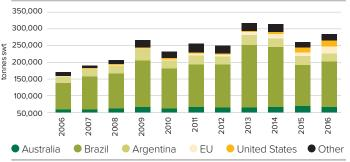
- · Hong Kong's frozen sheepmeat imports have fallen sharply in recent years. Frozen mutton imports peaked at 20,785 tonnes swt in 2010, dropping to 3,806 tonnes in 2016. This has been mainly due to a drop in demand from China.
- Australia, New Zealand and China are Hong Kong's main sheepmeat suppliers.
- · Hong Kong's chilled lamb import volumes have been steadier. Australia has consistently been the leading supplier, with a volume share of 88% in 2016.
- · Hong Kong has imported around 2,000 tonnes swt of goatmeat annually in recent years, mostly from China, with Australia supplying a small volume.



Offal

- Hong Kong is the world's largest importer of beef and sheep offal, with beef offal imports totalling 272,502 tonnes swt, valued at A\$1.1 billion – 98% is frozen and most is tripe.
- Brazil supplies more than 50% of Hong Kong's beef offal imports, followed by Argentina, the US and Australia.
- In 2016, Australia's chilled beef offal exports to Hong Kong (130) tonnes swt) were mostly cheek meat, skirt and tail.

Hong Kong BEEF OFFAL imports

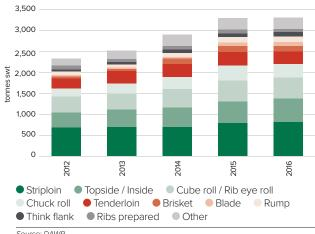


Source: GTA

SPOTLIGHT ON AUSTRALIAN PREMIUM **RED MEAT EXPORTS TO HONG KONG**

- In 2016, Australia's chilled beef exports to Hong Kong reached a 10-year high of 3,275 tonnes swt valued at A\$62.5 million.
- Unit prices earned were almost 80% higher (A\$19.49/kg) than the average of all Australia's chilled beef export markets (A\$10.48/kg).
- The proportion and quantity of grainfed beef has been increasing in recent years.
- Striploin comprised the largest proportion (25%) of chilled beef cuts exported to Hong Kong in 2016.

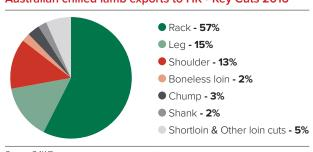
Australian chilled beef export to Hong Kong - Top 10 cuts



Source: DAWR

- Australia's chilled lamb exports to Hong Kong have consistently hovered near the 300-tonne mark for 10 years. In 2016, Australia exported 317 tonnes swt, valued at A\$7.7 million.
- Unit prices in 2016 were 40% higher (A\$12.71/kg) than the average of all Australia's chilled lamb export markets (A\$9.07/kg).
- Rack comprised the largest proportion (57%) of Australia's chilled lamb cuts exported to Hong Kong.

Australian chilled lamb exports to HK - Key Cuts 2016



Source: DAWR

Australian red meat exports to Hong Kong – summary table



Australian BEEF exports to Hong Kong

volume – in tonnes swt		2016		2015	% out of total	5 year average	% out	change 2016 vs 5-yr av.	
			of total			(2011-2015)	of total	%	in tonnes swt
Total		4,494	100	6,655	100	8,335	100	-46	-3,841
	Chilled grassfed	1,901	42	2,193	33	1,909	23	0	-8
by storage / meat type	Chilled grainfed	1,374	31	1,081	16	707	8	94	667
	Frozen grassfed	948	21	3,050	46	5,098	61	-81	-4,150
	Frozen grainfed	271	6	331	5	621	7	-56	-350
Source: DAWR									
value – in A\$ 000								%	in A\$ 000
	Total	76,585	100	81,301	100	81,009	100	-5	-4,424
by storage	Chilled	62,495	82	55,085	68	38,457	47	63	24,039
	Frozen	14,090	18	26,216	32	42,552	53	-67	-28,462
Source: ABS/GTA.									

Australian SHEEPMEAT exports to Hong Kong

volume - in tonnes swt

Source: DAWR

Source: DAWR

						· · · · · · · · · · · · · · · · · · ·		%	in tonnes swt
	Total	1,264	100	1,879	100	8,021	100	-84	-6,757
	Chilled lamb	317	25	318	17	322	4	-2	-5
by storage / meat	Chilled mutton	-	0	1	0.1	0.8	0.01	-100	-0.8
type	Frozen lamb	842	67	1,318	70	5,573	69	-85	-4,731
	Frozen mutton	105	8	242	13	2,125	26	-95	-2,020
Source: DAWR									
value – in A\$ 000								%	in A\$ 000
	Total	12,161	100	15,041	100	36,414	100	-67	-24,253
bystorogo	Chilled	7,700	63	8,129	54	8,316	23	-7	-616
by storage	Frozen	4,462	37	6,912	46	28,098	77	-84	-23,637

Australian BEEF OFFAL exports to Hong Kong

volume - by major cut (in tonnes swt)	2016	% out of total	2015	% out of total	5 year average (2011-2015)	% out of total	change 2	2016 vs 5-yr av.
Tripe	19,790	96	22,832	95	21,216	96	-7	-1,426
Tendon	652	3	1,046	4	561	3	16	91
other	223	1	193	1	256	1	-13	-33
Total	20,665	100	24,071	100	22,033	100	-6	-1,368
Source: DAWR								
value – in A\$ 000							%	in A\$ 000
Total	58,919		84,411		70,972		-17	-12,052

Australian SHEEP OFFAL exports to Hong Kong

Adottalian on EE	riong itong							
volume - by major cut (in tonnes swt)	2016	% out of total	2015	% out of total	5 year average (2011-2015)	% out of total	change 2	2016 vs 5-yr av.
Tripe	9,075	99.4	9,268	98.7	8,511	95.9	7	565
Tongues	25	0.3	7	0.1	3	0.04	638	22
other	28	0.3	117	1.2	363	4.1	-92	-335
Total	9,128	100	9,392	100	8,877	100	3	251
Source: DAWR								
value – in A\$ 000	_						%	in A\$ 000
Total	29,780		28,699		29,864		-0.3	-84
Source: DAWR	_							

Australian GOATMEAT exports to Hong Kong

volume - by major cut (in tonnes swt)	2016	% out of total	2015	% out of total	5 year average (2011-2015)		change 2016 vs 5-yr av.	
Carcase	1	100	733	100	464	100	-99.8	-463
Total	1	100	733	100	464	100	-99.8	-463
Source: DAWR								
value – in A\$ 000							%	in A\$ 000
Total	12		5,682		3,743		-99.7	-3,731

Source: DAWR