



# Co-product market report

November 2023

mla.com.au



## **Beef Co-products**

Beef offal prices in October were softer across most items whilst halal lungs and halal tails were firmer.

Table 1: Beef co-product prices

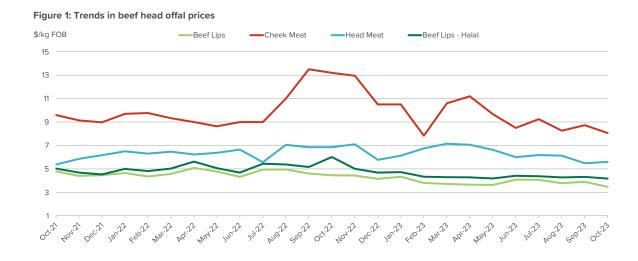
	Average (Oct Data)	Range	Responses	Monthly Change	Annual Change
Beef Lips	\$3.47	\$0.60	3	-11.1%	-22.1%
Beef Lips - Halal	\$4.17	\$1.32	6	-3.6%	-30.7%
Cheekmeat	\$8.06	\$0.11	2	-7.8%	-39.0%
Cheekmeat - Halal	\$8.75	\$2.05	5	-2.3%	-24.9%
Diap. Membrane	\$5.37	\$7.87	4	11.9%	26.0%
Hc Tripe	\$7.00	\$2.00	2	-5.4%	-13.6%
Hc Tripe - Halal	\$6.61	\$2.50	4	-5.6%	-23.9%
Headmeat	\$5.60	\$0.20	2	2.3%	-18.2%
Headmeat - Halal	\$4.87	\$1.92	4	0.4%	-28.9%
Heart	\$2.51	\$2.02	3	-24.0%	-15.3%
Heart - Aorta - Halal	\$9.51	\$5.33	4	15.4%	-30.6%
Heart - Halal	\$3.26	\$3.70	6	1.3%	-3.4%
Kidneys- Halal	\$1.40	\$0.60	3	9.8%	-13.4%
Ligamentum	\$3.06	\$0.88	4	10.2%	-14.8%
Liver	\$1.56	\$0.49	3	1.3%	-17.3%
Liver - Halal	\$1.60	\$0.85	6	3.0%	-11.7%
Lungs - Halal	\$2.69	\$0.50	5	79.3%	-29.0%
Omasum	\$5.33	\$1.50	3	0.0%	-40.1%
Omasum - Halal	\$5.00	\$1.80	4	-17.5%	-44.4%
Rum.Pill - Halal < 500	\$8.10	\$4.00	5	10.5%	45.5%
Rum.Pill - Halal > 500 < 700	\$10.57	\$4.00	5	-5.4%	15.3%
Rum.Pill - Halal > 700	\$15.03	\$5.63	5	-0.9%	14.4%
Rum.Pill < 500	\$8.83	\$4.00	3	12.8%	138.7%
Rum.Pill > 500 < 700	\$11.17	\$4.50	3	-4.3%	74.5%
Rum.Pill > 700	\$15.83	\$4.50	3	3.9%	52.6%
Tail	\$10.78	\$2.33	3	-13.7%	-6.3%
Tail - Halal	\$11.33	\$5.90	6	6.6%	5.4%
Tendons	\$9.81	\$1.62	2	-1.9%	-24.0%
Tendons - Halal	\$8.57	\$2.70	3	-6.3%	-36.5%
Thickskirt	\$9.04	\$1.65	3	-11.9%	-15.5%
Thickskirt - Halal	\$9.09	\$2.00	5	-13.4%	-22.1%
Thinskirt	\$8.86	\$0.98	3	-13.7%	-24.1%
Thinskirt - Halal	\$8.91	\$2.00	5	-15.1%	-20.8%
Tongue Root Fillet	\$6.15	\$0.10	2	-2.8%	-1.3%
Tongue Root Meat	\$1.77	\$0.07	2		12.8%
Tongue Root Meat - Halal	\$2.90	\$1.20	4		-29.8%
Tongue SW	\$11.86	\$2.07	3	-18.6%	-4.4%
Tongue SW - Halal	\$13.10	\$5.00	5	-3.5%	-8.6%
Tripe Pieces	\$1.85	\$0.46	3	-5.3%	-25.2%
Tripe Pieces - Halal	\$2.06	\$0.93	5	-4.0%	-19.6%

Price quoted is average price reported in \$/kg FOB Australian port.

#### Head offal

Head meat averaged \$5.60/kg which was \$1.25/kg lower year-on-year but 12¢/kg firmer than last month. Cheek meat was \$5.14/kg below year-ago levels, averaging \$8.06/kg, and down 67¢/kg month-on-month.

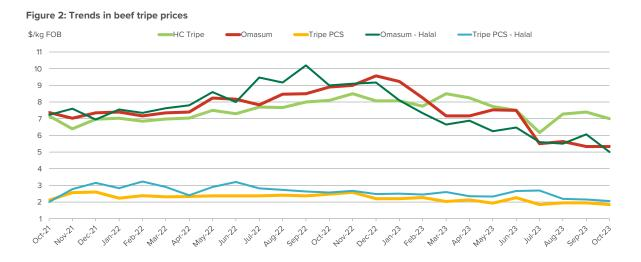
Lip export prices to the US and Mexico were easier 43¢/kg month-on-month, averaging \$3.47/kg and 98¢/kg down on last year. Halal lips averaged \$4.17/kg to be \$1.84/kg softer than October 2022 and 15¢/kg lower than last month.



#### Beef offal trends

Omasum traded even with last month, to average 5.33/kg, down 3.57/kg from year-ago prices. Halal omasum averaged 5.00/kg, down 4.00/kg year-on-year and 1.06/kg softer month-on month.

Halal tripe pieces averaged \$2.06/kg down 51¢/kg year-on-year and 9¢/kg below last month. Non-halal tripe pieces averaged \$1.85/kg to be 62¢/kg softer year-on-year and 10¢/kg down month-on-month. Honeycomb tripe averaged \$7.00/kg to be \$1.10/kg below year ago prices but 40¢/kg softer than last month.

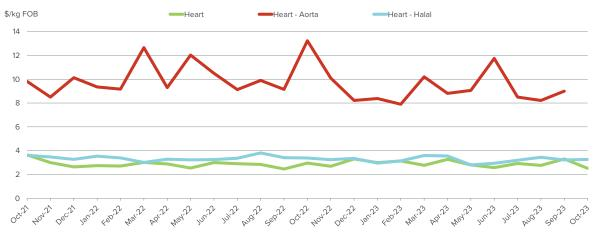


#### Beef offal trends continued...

Aorta was not reported for October.

Heart prices corrected somewhat, averaging \$2.51/kg, to be 45¢/kg below year-ago levels and 79¢/kg softer than last month's spike. Halal hearts averaged \$3.26/kg, firming 4¢/kg month-on-month to be down 12¢/kg from last October.

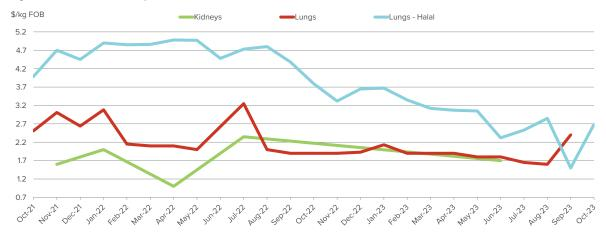
Figure 3: Trends in beef offal prices



Kidneys were not reported.

Halal lungs averaged \$2.69/kg, down \$1.10/kg year-on-year but showed a \$1.19/kg recovery over last month. Non-halal lungs were not reported.

Figure 4: Trends in beef offal prices



#### Beef offal trends continued...

Liver prices averaged \$1.56kg, up 2¢/kg month-on-month but 33¢/kg softer than year-ago levels. Halal livers were 5¢/kg up on last month's price to average \$1.60/kg which was down 21¢/kg compared to last year prices.

Figure 5: Trends in beef offal prices



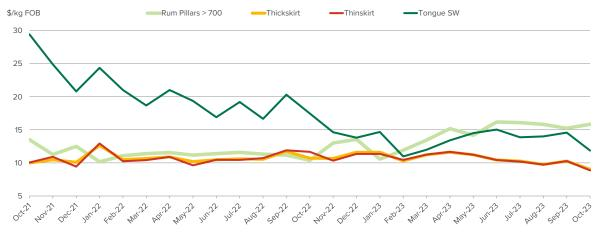
### Japanese and Korean Offals

Tongue averaged \$11.86/kg which was \$3.18/kg below year ago price and \$2.71/kg down month-on-month.

Thick skirt was \$1.66/kg softer year-on-year and \$1.23/kg down from last month, averaging \$9.04/kg. Thin skirt averaged \$8.86/kg to be \$1.41/kg below last month and \$2.81/kg down year-on-year.

Rumen pillars firmed slightly with heavy weight product averaging 15.83kg, up 60¢/kg month-on-month and 5.45kg higher than October 2022 levels.

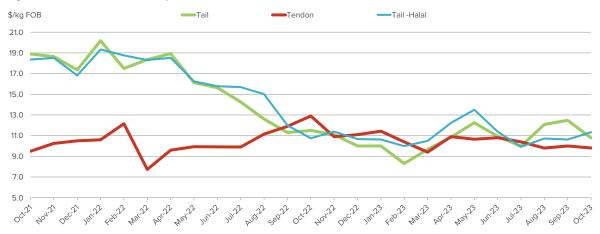
Figure 6: Trends in Japanese offal prices



#### Tails and Tendons

Tail prices were down \$1.70/kg month-on-month averaging \$10.78/kg and 72¢/kg below year-ago levels. Halal tails averaged \$11.33/kg, up 70¢/kg from last month and 58¢/kg above year-ago prices. Tendons averaged \$9.81/kg to be \$3.09/kg lower year-on-year and 19¢/kg down from last month.

Figure 7: Trends in tail and tendon prices



## **Sheep Co-products**

Sheep offal prices were firmer this month however runners were weaker.

Table 2: Sheep co-product prices

	Average (Oct Data)	Range	Responses	Monthly Change	Annual Change
Heart Sheep - Halal	\$2.43	\$1.90	3	-2.7%	-58.4%
Kidneys Sheep - Halal	\$3.50	\$6.00	3		-14.1%
Liver Sheep - Halal	\$3.47	\$2.60	3	26.1%	21.6%
Runners Lamb	\$6.17	\$1.00	3	-1.3%	-13.6%
Runners Sheep	\$5.17	\$1.00	3	-1.6%	-15.8%

 $\label{price} \mbox{Price quoted is average price reported in $$/$kg FOB Australian port and runners as $$/$piece.}$ 

#### Sheep offal

Sheep hearts averaged \$2.43/kg, down 7¢/kg month-on-month and \$3.42/kg cheaper than year-ago levels. Sheep kidneys averaged \$3.50 this month to 58¢/kg lower year-on-year. Sheep liver averaged \$3.47/kg to be 72¢/kg firmer month-on-month and 62¢/kg higher than October 2022.

Sheep tripe averaged \$3.40/kg whilst long cut tongues were not reported.



Lamb runners averaged \$6.17/piece easing 96¢/piece year-on-year and 8¢/piece softer than September while sheep runners were reported at \$5.17/piece, down 8¢/piece month-on-month and 96¢/piece softer year-on-year.



## **Pharmaceutical products**

Pharmaceutical products were relatively stable but foetal blood prices are expected to ease as longer term contracts expire.

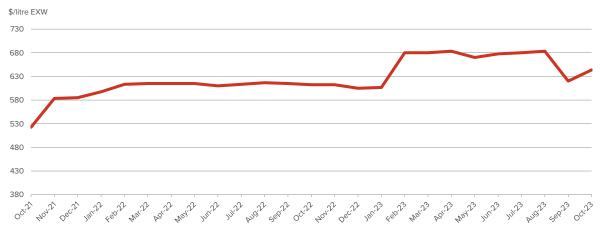
**Table 3: Pharmaceutical prices** 

	Average (Oct Data)	Range	Responses	Monthly Change	Annual Change
Foetal Blood	\$643.75	\$210.00	4	3.8%	5.1%
Gall Concentrated	\$24.75	\$4.00	4	0.0%	-2.9%

Price quoted is average price reported in \$/kg FOB Australian port and foetal blood \$/litre EXW

The average foetal calf blood price has firmed \$31.25/litre year-on-year to average \$643.75/litre and was \$23.75/litre up on last month.

Figure 10: Trends for foetal blood prices



Concentrated gall was reported at 24.75/kg to be down 75¢/kg year-on-year and even with last month.

Figure 11: Trends for concentrated gall prices



## **Rendered products**

Rendered meals were steady to firm whilst average tallow prices improved.

Table 4: Rendered product prices

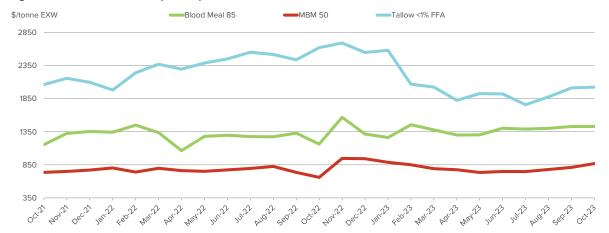
	Average (Oct Data)	Range	Responses	Monthly Change	Annual Change
Bloodmeal 85	\$1,429.00	\$70.00	5	0.0%	22.9%
MBM 50	\$868.57	\$70.00	7	7.1%	31.6%
Tallow Ined.<1FFA	\$2,023.33	\$60.00	3	0.6%	-22.8%
Tallow Ined.<2FFA	\$1,937.50	\$170.00	4	-3.4%	-25.8%
Tallow Ined.<4FFA	\$1,913.33	\$80.00	3		-24.2%

Price quoted is average price reported ex works \$/tonne.

The price for 50% protein MBM firmed \$58/tonne from last month, averaging \$869/tonne which was \$209/tonne above October 2022 levels. Blood meal averaged \$1429/tonne to be up \$266/tonne from last year and even month-on-month.

Tallow prices were stronger with the price for 1% FFA tallow averaging \$2023/tonne, down \$597/tonne year-on-year but \$12/tonne above last month's price.

Figure 12: Trends in rendered co-product prices



## Hides

The market continues to be slightly better for heavier good quality hides with tanneries continuing improved interest for automotive leather.

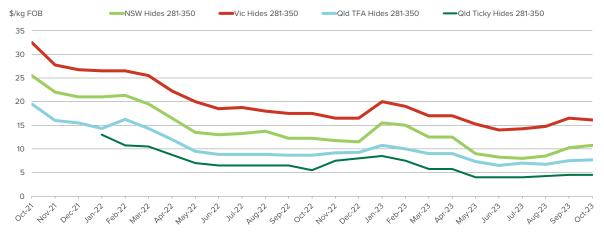
Table 5: Hide prices

	Average (Oct Data)	Range	Responses	Monthly Change	Annual Change
Hides NSW 141- 180	\$2.00	\$0.00	2	0.0%	-33.3%
Hides NSW 181 - 220	\$4.25	\$1.50	2	0.0%	-10.5%
Hides NSW 221 - 280	\$7.00	\$2.00	2	14.3%	-6.7%
Hides NSW 281 - 350	\$10.75	\$2.50	2	4.9%	-12.2%
Hides NSW 351 Up	\$13.25	\$4.50	2	-1.9%	-31.2%
Hides QLD TFA 281 - 350	\$7.67	\$1.00	3	2.2%	-11.5%
Hides QLD TFA 351 Up	\$10.83	\$2.00	3	4.8%	-16.7%
Hides QLD Ticky 281 - 350	\$4.50	\$3.00	2	0.0%	-18.2%
Hides QLD Ticky 350 Up	\$7.00	\$0.00	2	-3.4%	-33.3%
Hides VIC 141-180	\$3.00	\$0.00	2	0.0%	-25.0%
Hides VIC 181-220	\$5.38	\$1.25	2	-2.3%	-23.2%
Hides VIC 221 - 280	\$10.50	\$3.00	2	-2.3%	-6.7%
Hides VIC 281-350	\$16.13	\$1.75	2	-2.3%	-7.9%

Price quoted is average price reported for ex works \$/each.

Local prices for hides improved for the heavier end and remaining product holding steady.

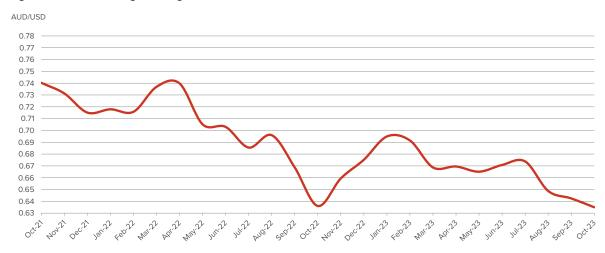
Figure 13: Trends in hide prices (East Coast Ex Works)



## **Currency exchange**

The Australian dollar opened the month at 63.16US¢ and traded steadily across the month to close at 63.53US¢ and average 63.50US¢, down 0.75US¢ month-on-month, and down 0.11US¢ from October 2022.

Figure 14: AUD /USD Foriegn Exchange



Source: Reserve Bank Australia

## **Export statistics**



To access the latest co-products statistics please click here:



#### For more information:

Please call Tim Jackson on 02 9463 9372 or tjackson@mla.com.au

This report is produced from a monthly MLA survey of approximately 25 processors across Australia, collating average prices and analysing trends on a range of co-products items



Market Information Meat & Livestock Australia

Ph: 02 9463 9372 Fax: 02 9463 9220

Email: marketinfo@mla.com.au www.mla.com.au/prices-markets

Published by Meat & Livestock Australia Limited ABN 39 081 678 364 November 2023

©Meat & Livestock Australia Limited 2017

MLA makes no representations as to the accuracy of any information or advice contained in this publication and excludes all liability, whether in contract, tort (including negligence or breach of statutory duty) or otherwise as a result of reliance by any person on such information or advice.

Free to MLA members Terms and Conditions