

## Australian beef exports to Japan Monthly trade summary June 2023

## 12-months ending June

	Chilled		Frozen		Total		
Volume (tonnes swt)	12-months ending June chg.		12-months ending June	Y-O-Y % chg.	12-months ending June	Y-O-Y % chg.	
Total	77,976	-12	130,313	-8	208,289	-10	
Grainfed	63,397	-15	49,118	-1	112,515	-10	
Grassfed	14,579	5	81,195	-12	95,774	-10	

Chilled		Frozen		Total		
2023 YTD	Y-O-Y % chg.	2023 YTD	Y-O-Y % chg.	2023 YTD	Y-O-Y % chg.	
41,660	-	60,834	-9	102,493	-6	
33,566	-3	22,244	-12	55,810	-7	
8,094	16	38,590	-7	46,683	-4	

#### Month of June

Chilled			Frozen			Total			
2023 June	M-O-M % chg.	Y-O-Y % chg.	2023 June	M-O-M % chg.	Y-O-Y % chg.	2023 June	M-O-M % chg.	Y-O-Y % chg.	
7,933	-8	12	10,897	1	- 29	18,831	-3	- 16	
6,374	-6	7	3,423	9	- 35	9,797	-1	- 13	
1,559	-13	40	7,475	-2	- 26	9,034	-4	- 20	

## 12-months ending May

	Chilled		Frozen		Total		
Value ('000 A\$ FOB)	12-months ending May	Y-O-Y % chg.	12-months ending May	Y-O-Y % chg.	12-months ending May	Y-O-Y % chg.	
Total	983,622	-13	960,459	1	1,944,080	-7	
Boneless	978,146	-14	958,987	1	1,937,133	-7	
Bone-in	5,476	513	1,375	127	6,851	357	
Carcase	-		97		97		

## Calendar year-to-May

Calendar vear-to-June

Chilled		Frozen		Total		
2023 YTD	Y-O-Y % chg.	2023 YTD	Y-O-Y % chg.	2023 YTD	Y-O-Y % chg.	
411,597	-9	312,043	-18	723,640	-13	
409,915	-9	311,417	-18	721,332	-13	
1,683	203	530	97	2,212	168	
-	-	97	-	97	-	

#### Month of May

Chilled			Frozen			Total				
2023 May	M-O-M % chg.	Y-O-Y % chg.	2023 May	M-O-M % chg.	Y-O-Y % chg.	2023 May	M-O-M % chg.	Y-O-Y % chg.		
-	-	- 100	-	-	- 100	-	-	- 100		
-	-	- 100	-	-	- 100	-	-	- 100		
-	-	- 100	-	-	- 100	-	-	- 100		
-	-	-	-	-	-	-	-	-		

Source: DAWR, ABS. SWT = Shipped weight. Volume YTD = Calendar year-to-June. Value YTD = Calendar year-to-May. Y-O-Y = Year-on-year. M-O-M = Month-on-month. Grainfed is the prefix for grainfed beef. Grassfed is the prefix for grassfed beef. For further information email globalindustryinsights@mla.com.au.

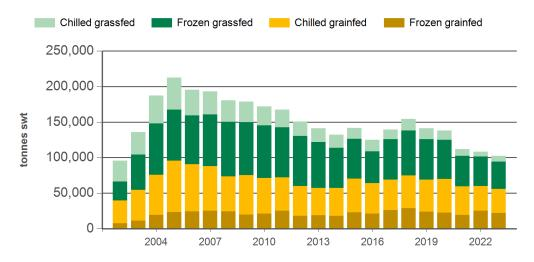
© Meat & Livestock Australia Limited, 2016. ABN 39 081 678 364. MLA makes no representations as to the accuracy of any information or advice contained in this publication and excludes all liability, whether in contract, tort (including negligence or breach of statutory duty) or otherwise as a result of reliance by any person on such information or advice. All use of MLA publications, reports and information is subject to MLA's Market Report and Information Terms of Use. Please read our terms of use carefully and ensure you are familiar with its content <u>- click here for MLA's terms of use</u>.

Year-to-June beef exports to Japan - volume

Year-to-May beef exports to Japan - value

## **Australian beef exports to Japan** Monthly trade summary June 2023

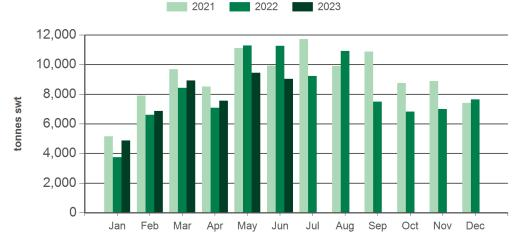
MEAT & LIVESTOCK AUSTRALIA INFORMATION



MARKET

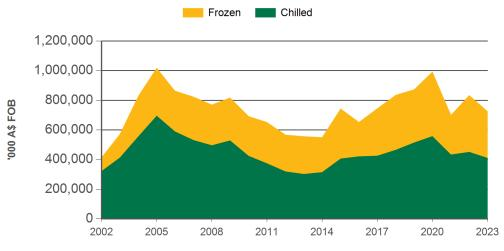
Source: DAWR, Prepared by MLA





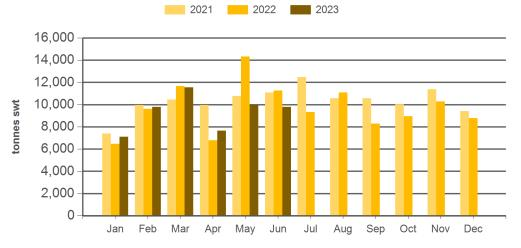
Source: DAWR, Prepared by MLA

Year-to-June grassfed beef exports to Japan



Source: ABS, Prepared by MLA

## Monthly grainfed beef exports to Japan



Source: DAWR, Prepared by MLA

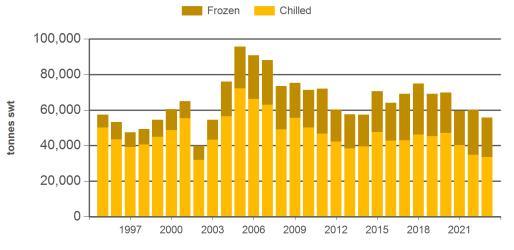
Year-to-June grainfed beef exports to Japan



# Australian beef exports to Japan

Monthly trade summary June 2023

Chilled Frozen 120,000 100,000 80.000 tonnes swt 60.000 40.000 20,000 0 1997 2000 2003 2006 2009 2012 2015 2018 2021



Source: DAWR, Prepared by MLA

Source: DAWR, Prepared by MLA

Volume (tonnes swt)	2008	2009	2010	2011	2012	2013	2014	2015	2016	2017	2018	2019	2020	2021	2022	2023 YTD	Y-O-Y % chg.
Total	364,304	356,569	356,213	342,188	308,540	288,796	293,780	285,224	264,325	292,364	315,891	287,497	269,303	233,820	214,306	102,493	-6
Grainfed	149,184	155,189	154,363	141,457	124,101	116,383	130,646	139,685	129,005	142,057	153,225	138,042	136,824	124,033	116,822	55,810	-7
Grassfed	215,120	201,380	201,850	200,731	184,439	172,412	163,133	145,540	135,320	150,308	162,666	149,454	132,480	109,787	97,483	46,683	-4

### Historical beef exports - Calendar year totals

Source: DAWR. SWT = Shipped weight. YTD = Calendar year-to-June. Y-O-Y = Year-on-year. For further information email globalindustryinsights@mla.com.au.

© Meat & Livestock Australia Limited, 2016. ABN 39 081 678 364. MLA makes no representations as to the accuracy of any information or advice contained in this publication and excludes all liability, whether in contract, tort (including negligence or breach of statutory duty) or otherwise as a result of reliance by any person on such information or advice. All use of MLA publications, reports and information is subject to MLA's Market Report and Information Terms of Use. Please read our terms of use carefully and ensure you are familiar with its content <u>- click here for MLA's terms of use</u>.