

Australian beef exports to the EU

Monthly trade summary January 2018

12-months ending January

	Chilled		Frozen		Total				
Volume (tonnes swt)	12-months Y-O-Y ending January chg.		12-months ending January	Y-O-Y % chg.	12-months ending January	Y-O-Y % chg.			
Total	17,121	-14	565	3	17,686	-13			
Grainfed	13,076	-14	553	37	13,629	-13			
Grassfed	4,045	-13	12	-92	4,057	-16			

Calendar year-to-January

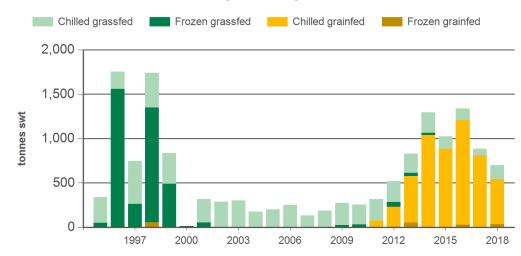
Chilled		Frozen		Total		
2018 YTD	Y-O-Y % chg.	2018 YTD	Y-O-Y % chg.	2018 YTD	Y-O-Y % chg.	
661	-25	38	-	699	-21	
504	-38	38	-	542	-33	
157	104	-	-	157	104	

Month of January

Chilled			Frozen			Total			
2018 January	M-O-M % chg.	Y-O-Y % chg.	2018 January	M-O-M % chg.	Y-O-Y % chg.	2018 January	M-O-M % chg.	Y-O-Y % chg.	
661	-45	- 25	38	-47	-	699	-45	- 21	
504	-45	- 38	38	-47	-	542	-45	- 33	
157	-46	104	-	-	-	157	-46	104	

Source: DAWR. SWT = Shipped weight. YTD = Calendar year-to-January. Y-O-Y = Year-on-year. M-O-M = Month-on-month. Grainfed is the prefix for grainfed beef. Grassfed is the prefix for grassfed beef. For further information email marketinfo@mla.com.au.

Year-to-January beef exports to the EU



Source: DAWR, Prepared by MLA

Prepared by MLA on: 2/02/2018 4:31:23 PM Page 1 of 3

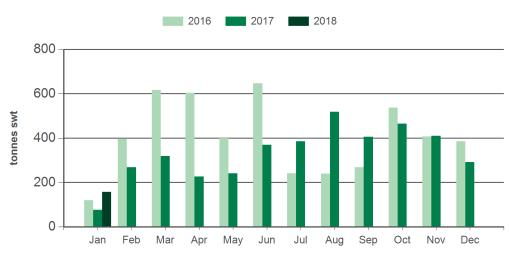
[©] Meat & Livestock Australia Limited, 2016. ABN 39 081 678 364. MLA makes no representations as to the accuracy of any information or advice contained in this publication and excludes all liability, whether in contract, tort (including negligence or breach of statutory duty) or otherwise as a result of reliance by any person on such information or advice. All use of MLA publications, reports and information is subject to MLA's Market Report and Information Terms of Use. Please read our terms of use carefully and ensure you are familiar with its content - click here for MLA's terms of use.



Australian beef exports to the EU

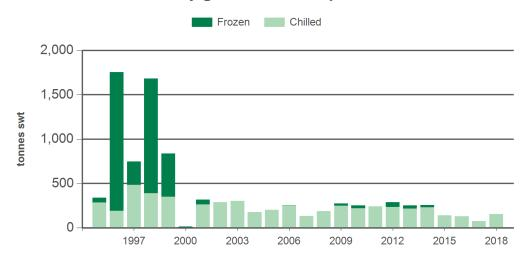
Monthly trade summary January 2018

Monthly grassfed beef exports to the EU



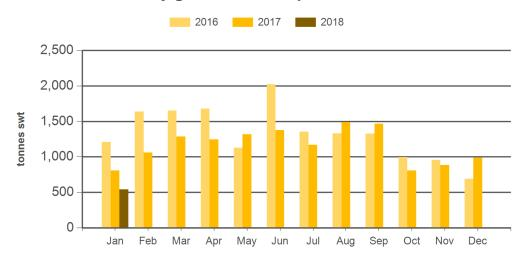
Source: DAWR, Prepared by MLA

Year-to-January grassfed beef exports to the EU



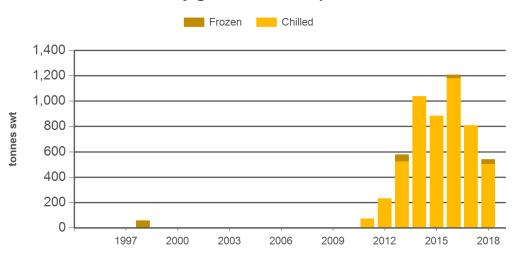
Source: DAWR, Prepared by MLA

Monthly grainfed beef exports to the EU



Source: DAWR, Prepared by MLA

Year-to-January grainfed beef exports to the EU



Source: DAWR, Prepared by MLA

Prepared by MLA on: 2/02/2018 4:31:23 PM Page 2 of 3



Australian beef exports to the EU

Monthly trade summary

Historical beef exports - Calendar year totals

Volume (tonnes swt)	2003	2004	2005	2006	2007	2008	2009	2010	2011	2012	2013	2014	2015	2016	2017
Total	5,670	6,756	6,469	8,457	5,953	11,876	9,307	9,885	12,836	14,949	19,927	24,619	23,445	20,841	17,873
Grainfed	0	11	28	0	8	37	13	2,546	4,224	6,263	11,502	16,483	16,128	15,980	13,897
Grassfed	5,670	6,745	6,441	8,456	5,945	11,839	9,294	7,339	8,612	8,686	8,425	8,135	7,317	4,862	3,977

2018 YTD	Y-O-Y % chg.
699	-21
542	-33
157	104

Source: DAWR. YTD = Calendar year-to-January. Grainfed is the prefix for grainfed beef. Grassfed is the prefix for grassfed beef. For further information email marketinfo@mla.com.au.



© Meat & Livestock Australia Limited, 2016. ABN 39 081 678 364. MLA makes no representations as to the accuracy of any information or advice contained in this publication and excludes all liability, whether in contract, tort (including negligence or breach of statutory duty) or otherwise as a result of reliance by any person on such information or advice. All use of MLA publications, reports and information is subject to MLA's Market Report and Information Terms of Use. Please read our terms of use carefully and ensure you are familiar with its content - click here for MLA's terms of use.

Prepared by MLA on: 2/02/2018 4:31:23 PM Page 3 of 3