

### Australian beef exports to the EU Monthly trade summary February 2018

#### 12-months ending February

	Chilled		Frozen		Total			
Volume (tonnes swt)	12-months ending February	Y-O-Y % chg.	12-months ending February	Y-O-Y % chg.	12-months ending February	Y-O-Y % chg.		
Total	17,543	-8	565	5	18,108	-8		
Grainfed	13,468	-8	553	33	14,021	-7		
Grassfed	4.075	-11	12	-90	4.087	-13		

	-			-			
Chilled		Frozen		Total			
2018 YTD	Y-O-Y % chg.	2018 YTD	Y-O-Y % chg.	2018 YTD	Y-O-Y % chg.		
2,361	9	90	72	2,451	11		
1,905	5	90	72	1,995	7		
456	32	-	-	456	32		

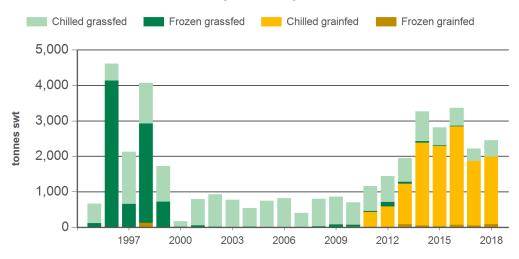
Calendar year-to-February

Month of February

Chilled			Frozen			Total				
2018 February	M-O-M Y-O-Y % % chg. chg.		2018 February	M-O-M % chg.	Y-O-Y % chg.	2018 February	M-O-M % chg.	Y-O-Y % chg.		
1,701	157	33	52	36	- 1	1,752	151	32		
1,401	178	39	52	36	- 1	1,453	168	37		
300	91	11	-	-	-	300	91	11		

Source: DAWR. SWT = Shipped weight. YTD = Calendar year-to-February. Y-O-Y = Year-on-year. M-O-M = Month-on-month. Grainfed is the prefix for grassfed is the prefix for grassfed beef. For further information email marketinfo@mla.com.au.

#### Year-to-February beef exports to the EU



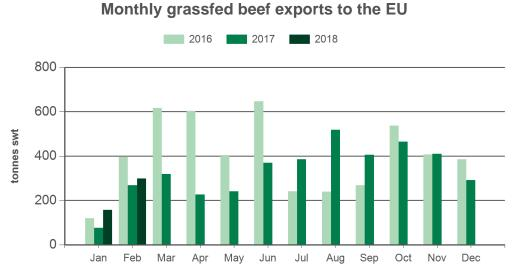
Source: DAWR, Prepared by MLA

© Meat & Livestock Australia Limited, 2016. ABN 39 081 678 364. MLA makes no representations as to the accuracy of any information or advice contained in this publication and excludes all liability, whether in contract, tort (including negligence or breach of statutory duty) or otherwise as a result of reliance by any person on such information or advice. All use of MLA publications, reports and information is subject to MLA's Market Report and Information Terms of Use. Please read our terms of use carefully and ensure you are familiar with its content - click here for MLA's terms of use.

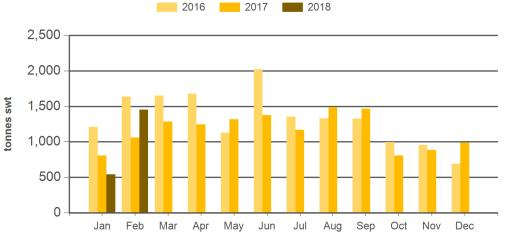


## Australian beef exports to the EU

Monthly trade summary February 2018

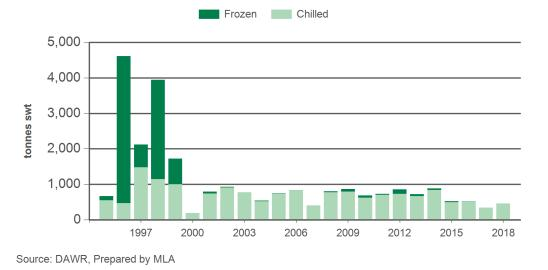


Monthly grainfed beef exports to the EU



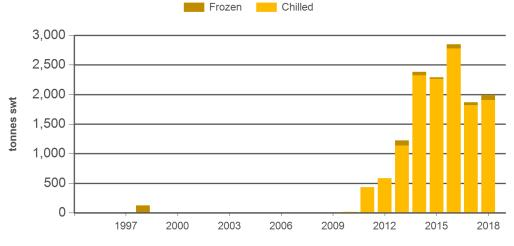
Source: DAWR, Prepared by MLA

#### Year-to-February grassfed beef exports to the EU



Source: DAWR, Prepared by MLA

#### Year-to-February grainfed beef exports to the EU



Source: DAWR, Prepared by MLA



# Australian beef exports to the EU

MARKETMonthly trade summaryINFORMATIONFebruary 2018

#### Historical beef exports - Calendar year totals

Volume (tonnes swt)	2003	2004	2005	2006	2007	2008	2009	2010	2011	2012	2013	2014	2015	2016	2017	2018 YTD	Y-O-Y % chg.
Total	5,670	6,756	6,469	8,457	5,953	11,876	9,307	9,885	12,836	14,949	19,927	24,619	23,445	20,841	17,873	2,451	11
Grainfed	0	11	28	0	8	37	13	2,546	4,224	6,263	11,502	16,483	16,128	15,980	13,897	1,995	7
Grassfed	5,670	6,745	6,441	8,456	5,945	11,839	9,294	7,339	8,612	8,686	8,425	8,135	7,317	4,862	3,977	456	32

Source: DAWR. YTD = Calendar year-to-February. Grainfed is the prefix for grainfed beef. Grassfed is the prefix for grassfed beef. For further information email marketinfo@mla.com.au.

#### **NEED MORE INFORMATION?**



Click here for further prices and market information: http://www.mla.com.au/prices-markets



To download all historical data, click here to access MLA's statistics database: http://statistics.mla.com.au



Email marketinfo@mla.com.au to subscribe to this or any other of MLA's market information reports

© Meat & Livestock Australia Limited, 2016. ABN 39 081 678 364. MLA makes no representations as to the accuracy of any information or advice contained in this publication and excludes all liability, whether in contract, tort (including negligence or breach of statutory duty) or otherwise as a result of reliance by any person on such information or advice. All use of MLA publications, reports and information is subject to MLA's Market Report and Information Terms of Use. Please read our terms of use carefully and ensure you are familiar with its content <u>- click here for MLA's terms of use</u>.