

Australian beef exports to Japan

Monthly trade summary October 2018

12-months ending October

	Chilled		Frozen		Total		
Volume (tonnes swt)	12-months ending % chg.		12-months ending October	Y-O-Y % chg.	12-months ending October	Y-O-Y % chg.	
Total	126,982	8	184,609	6	311,591	7	
Grainfed	94,932	8	57,892	9	152,824	9	
Grassfed	32,049	6	126,717	4	158,766	5	

Calendar year-to-October

Chilled		Frozen		Total		
2018 YTD	Y-O-Y % chg.	2018 YTD	Y-O-Y % chg.	2018 YTD	Y-O-Y % chg.	
107,236	10	154,626	7	261,862	8	
79,953	8	49,350	11	129,303	9	
27,283	15	105,276	5	132,558	7	

Month of October

Chilled			Frozen			Total				
2018 October	M-O-M % chg.	Y-O-Y % chg.	2018 October	M-O-M % chg.	Y-O-Y % chg.	2018 October	M-O-M % chg.	Y-O-Y % chg.		
11,749	17	17	15,142	19	16	26,891	18	17		
8,814	14	18	4,361	-3	11	13,175	7	15		
2,935	30	15	10,781	31	18	13,716	31	18		

© Meat & Livestock Australia Limited, 2016. ABN 39 081 678 364. MLA makes no representations as to the accuracy of any information or advice contained in this publication and excludes all liability, whether in contract, tort (including negligence or breach of statutory duty) or otherwise as a result of reliance by any person on such information or advice. All use of MLA publications, reports and information is subject to MLA's Market Report and Information Terms of Use. Please read our terms of use carefully and ensure you are familiar with its content - click here for MLA's terms of use.

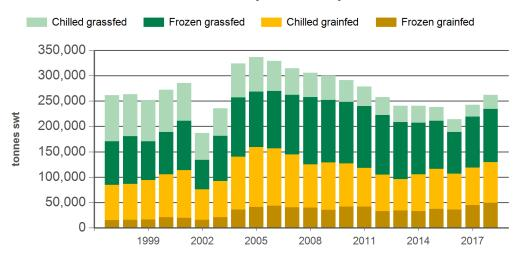
Prepared by MLA on: 14/11/2018 2:47:26 PM Page 1 of 3



Australian beef exports to Japan

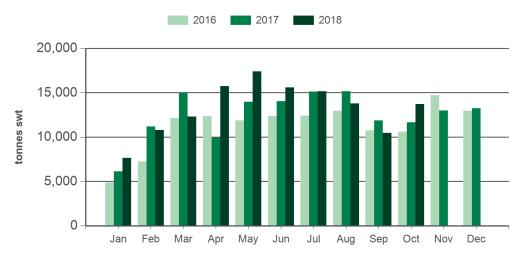
Monthly trade summary October 2018

Year-to-October beef exports to Japan - volume



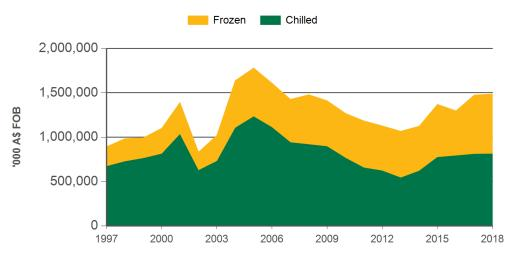
Source: DAWR, Prepared by MLA

Monthly grassfed beef exports to Japan



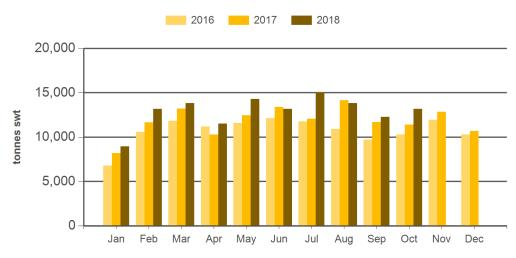
Source: DAWR, Prepared by MLA

Year-to-August beef exports to Japan - value



Source: ABS, Prepared by MLA

Monthly grainfed beef exports to Japan



Source: DAWR, Prepared by MLA

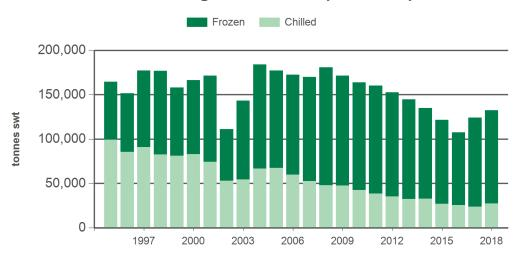
Prepared by MLA on: 14/11/2018 2:47:26 PM Page 2 of 3



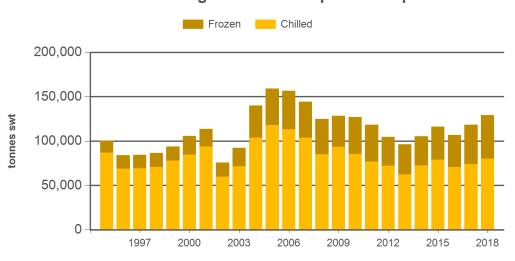
Australian beef exports to Japan

Monthly trade summary October 2018

Year-to-October grassfed beef exports to Japan



Year-to-October grainfed beef exports to Japan



Source: DAWR, Prepared by MLA

Historical beef exports - Calendar year totals

Source: DAWR, Prepared by MLA

Volume (tonnes swt)	2003	2004	2005	2006	2007	2008	2009	2010	2011	2012	2013	2014	2015	2016	2017
Total	279,316	393,471	405,085	405,796	377,866	364,304	356,569	356,213	342,188	308,540	288,796	293,780	285,224	264,325	292,364
Grainfed	111,365	172,161	192,774	190,115	171,452	149,184	155,189	154,363	141,457	124,101	116,383	130,646	139,685	129,005	142,057
Grassfed	167,951	221,310	212,311	215,681	206,413	215,120	201,380	201,850	200,731	184,439	172,412	163,133	145,540	135,320	150,308

2018 YTD	Y-O-Y % chg.
261,862	8
129,303	9
132,558	7

Source: DAWR. SWT = Shipped weight. YTD = Calendar year-to-October. Y-O-Y = Year-on-year. For further information email marketinfo@mla.com.au.

© Meat & Livestock Australia Limited, 2016. ABN 39 081 678 364. MLA makes no representations as to the accuracy of any information or advice contained in this publication and excludes all liability, whether in contract, tort (including negligence or breach of statutory duty) or otherwise as a result of reliance by any person on such information or advice. All use of MLA publications, reports and information is subject to MLA's Market Report and Information Terms of Use. Please read our terms of use carefully and ensure you are familiar with its content - click here for MLA's terms of use.

Prepared by MLA on: 14/11/2018 2:47:26 PM Page 3 of 3