

Australian beef exports to South Korea

Monthly trade summary October 2018

12-months ending October

	Chilled		Frozen		Total		
Volume (tonnes swt)	12-months Y-O-Y ending % chg.		12-months ending October	Y-O-Y % chg.	12-months ending October	Y-O-Y % chg.	
Total	37,071	6	130,275	6	167,346	6	
Grainfed	26,765	4	32,046	15	58,811	10	
Grassfed	10,306	12	98,229	3	108,535	4	

Calendar year-to-October

Chilled		Frozen		Total			
2018 YTD	Y-O-Y % chg.	2018 YTD	Y-O-Y % chg.	2018 YTD	Y-O-Y % chg.		
30,655	12	108,748	17	139,403	16		
22,072	9	25,277	16	47,349	12		
8,583	22	83,471	17	92,054	17		

Month of October

Chilled			Frozen			Total		
2018 October	M-O-M % chg.	Y-O-Y % chg.	2018 October	M-O-M % chg.	Y-O-Y % chg.	2018 October	M-O-M % chg.	Y-O-Y % chg.
3,214	7	12	10,961	-14	29	14,175	-10	25
2,362	5	11	1,901	-36	- 5	4,262	-18	3
852	11	14	9,060	-8	40	9,913	-6	37

© Meat & Livestock Australia Limited, 2016. ABN 39 081 678 364. MLA makes no representations as to the accuracy of any information or advice contained in this publication and excludes all liability, whether in contract, tort (including negligence or breach of statutory duty) or otherwise as a result of reliance by any person on such information or advice. All use of MLA publications, reports and information is subject to MLA's Market Report and Information Terms of Use. Please read our terms of use carefully and ensure you are familiar with its content - click here for MLA's terms of use.

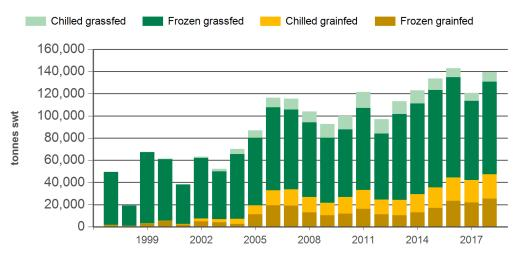
Prepared by MLA on: 14/11/2018 2:53:20 PM Page 1 of 3



Australian beef exports to South Korea

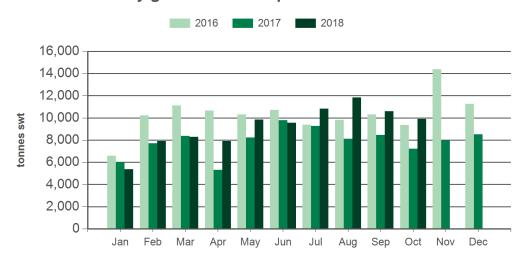
Monthly trade summary October 2018

Year-to-October beef exports to South Korea - volume



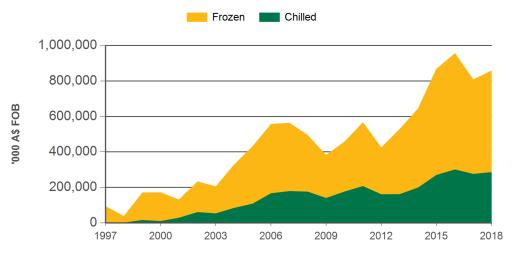
Source: DAWR, Prepared by MLA

Monthly grassfed beef exports to South Korea



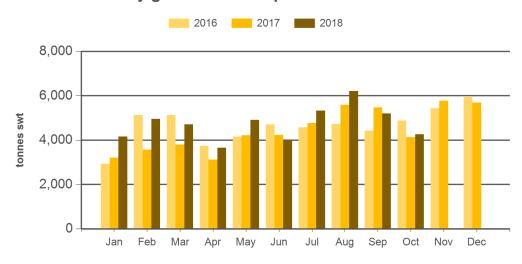
Source: DAWR, Prepared by MLA

Year-to-August beef exports to South Korea - value



Source: ABS, Prepared by MLA

Monthly grainfed beef exports to South Korea



Source: DAWR, Prepared by MLA

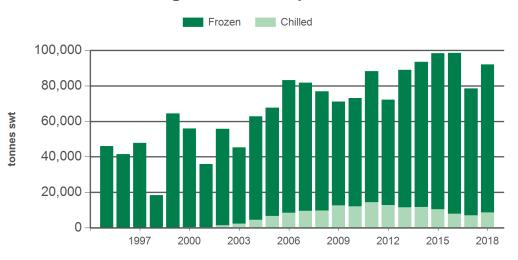
Prepared by MLA on: 14/11/2018 2:53:20 PM Page 2 of 3



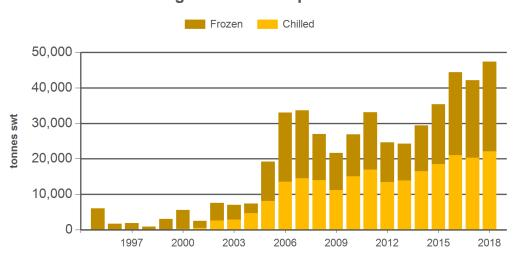
Australian beef exports to South Korea

Monthly trade summary October 2018

Year-to-October grassfed beef exports to South Korea



Year-to-October grainfed beef exports to South Korea



Source: DAWR, Prepared by MLA

Historical beef exports - Calendar year totals

Source: DAWR, Prepared by MLA

Volume (tonnes swt)	2003	2004	2005	2006	2007	2008	2009	2010	2011	2012	2013	2014	2015	2016	2017
Total	62,262	93,310	106,444	149,663	148,933	127,207	115,482	124,161	146,347	125,957	144,365	150,918	166,588	179,854	148,552
Grainfed	8,089	11,010	23,594	41,205	41,526	31,581	27,157	34,151	38,762	31,332	31,020	35,640	44,203	55,756	53,564
Grassfed	54,173	82,300	82,850	108,458	107,407	95,626	88,325	90,009	107,585	94,625	113,345	115,278	122,385	124,098	94,987

2018 YTD	Y-O-Y % chg.
139,403	16
47,349	12
92,054	17

Source: DAWR. SWT = Shipped weight. YTD = Calendar year-to-October. Y-O-Y = Year-on-year. For further information email marketinfo@mla.com.au.

© Meat & Livestock Australia Limited, 2016. ABN 39 081 678 364. MLA makes no representations as to the accuracy of any information or advice contained in this publication and excludes all liability, whether in contract, tort (including negligence or breach of statutory duty) or otherwise as a result of reliance by any person on such information or advice. All use of MLA publications, reports and information is subject to MLA's Market Report and Information Terms of Use. Please read our terms of use carefully and ensure you are familiar with its content - click here for MLA's terms of use.

Prepared by MLA on: 14/11/2018 2:53:20 PM Page 3 of 3