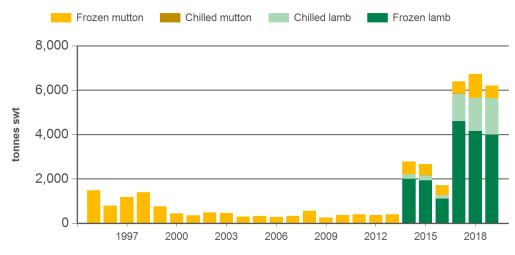


## Australian sheepmeat exports to Korea Monthly trade summary May 2019

12-months	Calendar year-to-May							Month of May														
	Chilled		Frozen		Total		Chilled		Frozen		Total		Chill	Chilled			Frozen			Total		
	12-months ending May	Y-O-Y % chg.	12-months ending May	Y-O-Y % chg.	12-months ending May	Y-O-Y % chg.	2019 YTD	Y-O-Y % chg.	2019 YTD	Y-O-Y % chg.	2019 YTD	Y-O-Y % chg.	2019 May	%	%	6	2019 May	M-O-M % chg.	Y-O-Y % chg.	2019 May	M-O-M % chg.	Y-O-Y % chg.
Total	3,953	22	11,691	3	15,644	7	1,645	10	4,560	-13	6,205	-8	369	12	3	3	1,168	3	- 4	1,537	5	- 2
Lamb	3,953	22	10,112	8	14,065	12	1,645	10	3,998	-4	5,642	-	369	12	3	3	960	-8	- 8	1,329	-3	- 5
Mutton	-		1,579	-21	1,579	-21	-	-	563	-48	563	-48	-	-	-	-	208	116	18	208	116	18

Source: DAWR. YTD = Calendar year-to-May. Y-O-Y = Year-on-year. M-O-M = Month-on-month. SWT = Shipped weight. For further information email globalindustryinsights@mla.com.au.

### Year-to-May sheepmeat exports to Korea



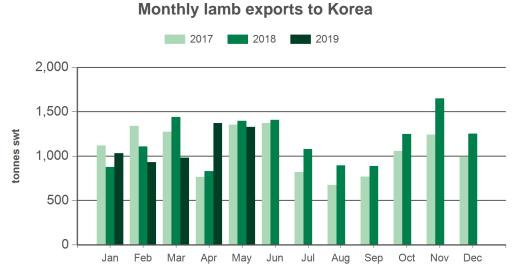
Source: DAWR, Prepared by MLA

© Meat & Livestock Australia Limited, 2016. ABN 39 081 678 364. MLA makes no representations as to the accuracy of any information or advice contained in this publication and excludes all liability, whether in contract, tort (including negligence or breach of statutory duty) or otherwise as a result of reliance by any person on such information or advice. All use of MLA publications, reports and information is subject to MLA's Market Report and Information Terms of Use. Please read our terms of use carefully and ensure you are familiar with its content <u>- click here for MLA's terms of use</u>.

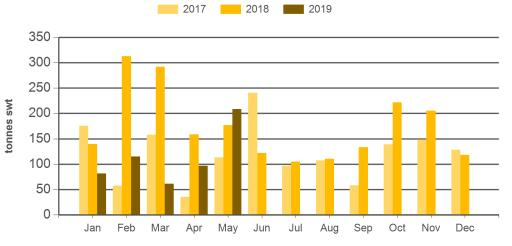


# Australian sheepmeat exports to Korea Monthly trade summary

INFORMATION May 2019



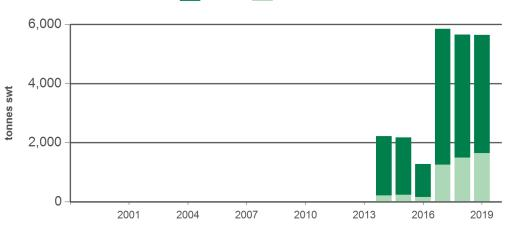
Monthly mutton exports to Korea



Source: DAWR, Prepared by MLA

#### Year-to-May lamb exports to Korea

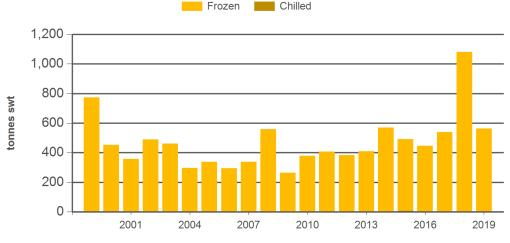
Frozen Chilled



Source: DAWR, Prepared by MLA

Source: DAWR, Prepared by MLA

#### Year-to-May mutton exports to Korea



Source: DAWR, Prepared by MLA



## **Australian sheepmeat exports to Korea** Monthly trade summary May 2019

#### Historical sheepmeat exports - Calendar year totals

Volume (tonnes swt)	2004	2005	2006	2007	2008	2009	2010	2011	2012	2013	2014	2015	2016	2017	2018	2019 YTD	Y-O-Y % chg.
Total	683	694	800	776	1,181	703	973	972	950	991	6,114	6,126	1,723	14,235	16,172	6,205	-8
Lamb	0	0	0	0	0	0	0	0	0	0	4,837	4,829	1,277	12,777	14,076	5,642	0
Mutton	683	694	800	776	1,181	703	973	972	950	991	1,277	1,298	447	1,458	2,096	563	-48

Source: DAWR. YTD = Calendar year-to-May. SWT = Shipped weight. For further information email globalindustryinsights@mla.com.au.

#### **NEED MORE INFORMATION?**



Click here for further prices and market information: http://www.mla.com.au/prices-markets



To download all historical data, click here to access MLA's statistics database: http://statistics.mla.com.au



Email marketinfo@mla.com.au to subscribe to this or any other of MLA's market information reports

© Meat & Livestock Australia Limited, 2016. ABN 39 081 678 364. MLA makes no representations as to the accuracy of any information or advice contained in this publication and excludes all liability, whether in contract, tort (including negligence or breach of statutory duty) or otherwise as a result of reliance by any person on such information or advice. All use of MLA publications, reports and information is subject to MLA's Market Report and Information Terms of Use. Please read our terms of use carefully and ensure you are familiar with its content <u>- click here for MLA's terms of use</u>.