

## Australian cattle slaughter and beef production

Beef and veal production

Monthly supply summary

June 2018

Cattle	and	calf	slaughter
--------	-----	------	-----------

	No.head	12-months ending June	Y-O-Y % chg.	2018 YTD	Y-O-Y % chg.	2018 June	M-O-M % chg.	Y-O-Y % chg.			Tonnes cwt	12-months ending June	Y-O-Y % chg.	2018 YTD	Y-O-Y % chg.	2018 June	M-O-M % chg.	Y-O-Y % chg.
	Australia	7,483,636	7	3,830,814	9	685,142	-10	4	BEE		Australia	2,220,462	8	1,128,544	9	196,388	-11	1
CATTLE	Queensland	3,489,231	5	1,793,525	8	346,780	-6	5			Queensland	1,073,324	5	549,569	8	103,351	-7	2
	NSW	1,638,138	9	853,118	10	143,960	-11	6		в	NSW	493,313	12	255,794	11	41,769	-13	2
	Victoria	1,450,140	19	770,579	25	125,613	-17	15		E , E	Victoria	392,810	21	206,068	24	32,446	-18	10
	SA	299,734	-17	110,800	-40	16,690	-20	- 48	1	F	SA	91,515	-14	33,080	-40	4,897	-21	- 50
	WA	388,017	4	189,019	9	33,330	-1	5		1	WA	104,135	1	50,374	3	8,565	-1	- 2
	Tasmania	218,377	17	113,774	11	18,769	-8	- 6		-	Tasmania	65,363	25	33,655	17	5,362	-9	0
	Australia	434,238	-2	180,050	14	31,737	-24	1	Γ		Australia	18,571	-8	8,245	-3	1,454	-12	- 8
	Queensland	38,838	-23	17,113	-33	2,792	-26	- 37		-	Queensland	3,941	-17	1,717	-29	283	-24	- 29
C A L F	NSW	67,222	-10	32,861	-3	5,651	-2	- 11	v	v	NSW	7,957	-11	3,860	-4	680	2	- 10
	Victoria	279,950	3	120,639	32	22,729	-27	12	E	E A	Victoria	5,738	4	2,471	28	477	-18	16
	SA	1,064	-13	426	-33	47	-24	- 63	L	L	SA	23	-18	9	-40	1	0	- 67
	WA	762	-37	393	6	77	-27	- 13		1	WA	47	-29	24	0	5	-17	0
	Tasmania	46,403	6	8,619	19	441	-62	232		-	Tasmania	868	7	165	29	9	-61	350
Т	otal	7,917,874	7	4,010,864	9	716,879	-10	4	Т	Tot	al	2,239,033	8	1,136,789	9	197,842	-11	0

Source: ABS. CWT= Carcase weight. YTD = Calendar year-to-June. Y-O-Y = Year-on-year. M-O-M = Month-on-month.For further information email marketinfo@mla.com.au.

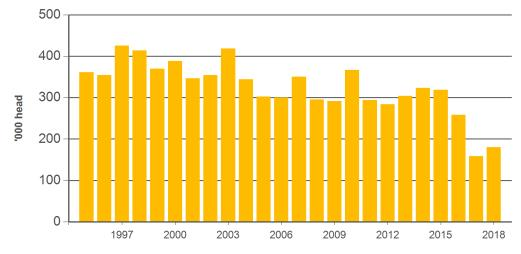
© Meat & Livestock Australia Limited, 2016. ABN 39 081 678 364. MLA makes no representations as to the accuracy of any information or advice contained in this publication and excludes all liability, whether in contract, tort (including negligence or breach of statutory duty) or otherwise as a result of reliance by any person on such information or advice. All use of MLA publications, reports and information is subject to MLA's Market Report and Information Terms of Use. Please read our terms of use carefully and ensure you are familiar with its content - click here for MLA's terms of use.



## **Australian cattle slaughter and beef production** Monthly supply summary June 2018



Year-to-June calf slaughter



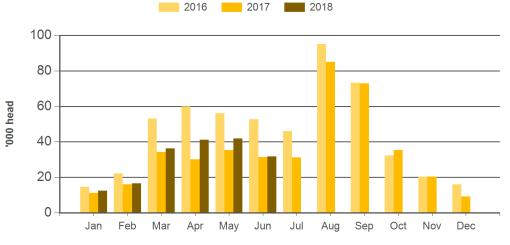
Source: ABS, Prepared by MLA

## Monthly adult cattle slaughter



Source: ABS, Prepared by MLA

Monthly calf slaughter

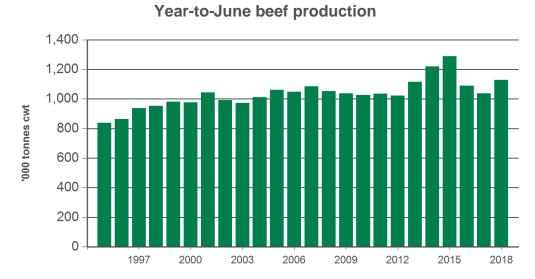


Source: ABS, Prepared by MLA

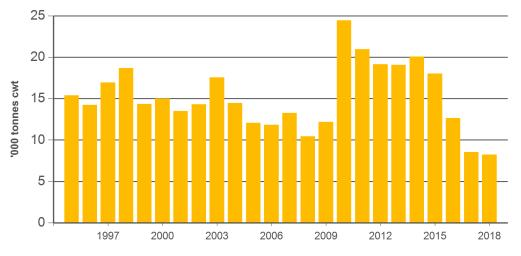


## Australian cattle slaughter and beef production Monthly supply summary

June 2018

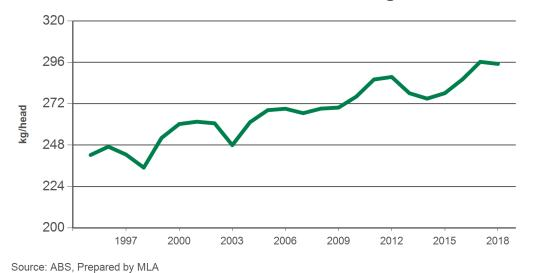


Year-to-June veal production



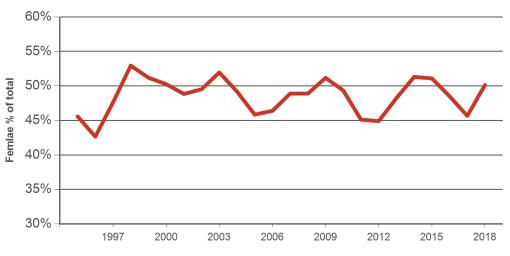
Source: ABS, Prepared by MLA

Year-to-June adult cattle carcase weights



Source: ABS, Prepared by MLA

Year-to-June female % of slaughter



Source: ABS, Prepared by MLA