

Australian cattle slaughter and beef production Monthly supply summary

Beef and veal production

July 2018

Cattle and calf slaughter

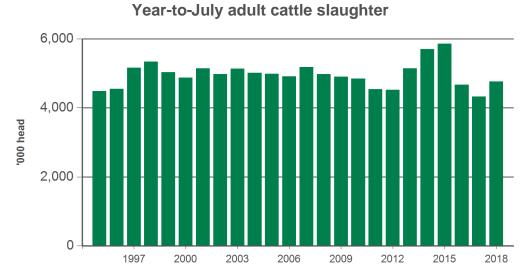
	No.head	12-months ending July	Y-O-Y % chg.	2018 YTD	Y-O-Y % chg.	2018 July	M-O-M % chg.	Y-O-Y % chg.		Tonnes cwt	12-months ending July	Y-O-Y % chg.	2018 YTD	Y-O-Y % chg.	2018 July	M-O-M % chg.	Y-O-Y % chg.
C A T T L E	Australia	7,562,704	7	4,542,905	10	712,091	4	12	B E F	Australia	2,234,872	7	1,332,018	9	203,474	4	8
	Queensland	3,528,876	4	2,146,409	9	352,884	2	13		Queensland	1,082,854	5	655,473	9	105,904	2	10
	NSW	1,651,341	9	1,002,021	10	148,903	3	10		NSW	495,389	10	299,057	10	43,263	4	5
	. Victoria	1,483,936	20	912,205	26	141,626	13	31		Victoria	398,888	20	241,907	23	35,839	10	20
	SA	287,447	-21	127,978	-40	17,178	3	- 42		SA	87,544	-20	37,953	-41	4,873	0	- 45
	WA	393,431	6	222,906	10	33,887	2	19		WA	104,903	2	58,877	4	8,503	-1	10
	Tasmania	217,674	14	131,387	9	17,613	-6	- 4		Tasmania	65,292	22	38,747	14	5,092	-5	- 1
	Australia	444,136	4	221,234	16	41,184	30	32	V E A L	Australia	18,833	-4	9,887	-	1,642	13	19
	Queensland	39,435	-20	20,938	-27	3,825	37	18		Queensland	4,030	-14	2,117	-23	400	41	29
C A F	NSW	67,607	-8	38,359	-1	5,498	-3	8		NSW	7,992	-9	4,498	-3	638	-6	6
	Victoria	288,594	12	151,400	34	30,761	35	39		Victoria	5,870	11	3,049	28	578	21	30
	SA	1,028	-21	511	-32	85	81	- 30		SA	22	-27	11	-39	2	100	- 33
	WA	764	-37	477	5	84	9	2		WA	46	-31	29	-3	5	0	- 17
	Tasmania	46,709	7	9,550	21	931	111	49		Tasmania	874	9	183	31	18	100	50
Total		8,006,840	7	4,764,139	10	753,275	5	13	т	otal	2,253,705	7	1,341,905	8	205,116	4	8

Source: ABS. CWT= Carcase weight. YTD = Calendar year-to-July. Y-O-Y = Year-on-year. M-O-M = Month-on-month.For further information email marketinfo@mla.com.au.

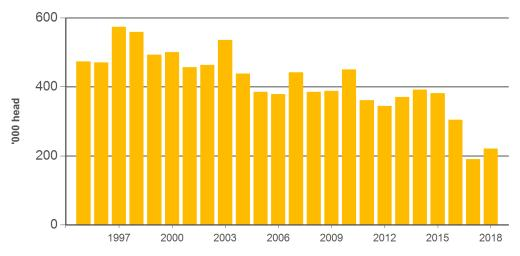
© Meat & Livestock Australia Limited, 2016. ABN 39 081 678 364. MLA makes no representations as to the accuracy of any information or advice contained in this publication and excludes all liability, whether in contract, tort (including negligence or breach of statutory duty) or otherwise as a result of reliance by any person on such information or advice. All use of MLA publications, reports and information is subject to MLA's Market Report and Information Terms of Use. Please read our terms of use carefully and ensure you are familiar with its content - click here for MLA's terms of use.



Australian cattle slaughter and beef production Monthly supply summary July 2018

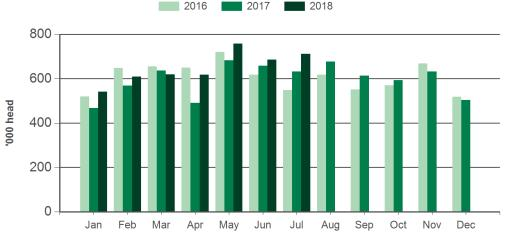


Year-to-July calf slaughter



Source: ABS, Prepared by MLA

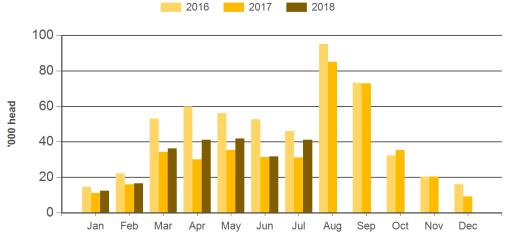
Monthly adult cattle slaughter



Source: ABS, Prepared by MLA

Source: ABS, Prepared by MLA

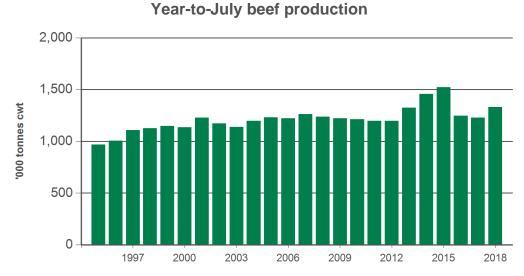
Monthly calf slaughter



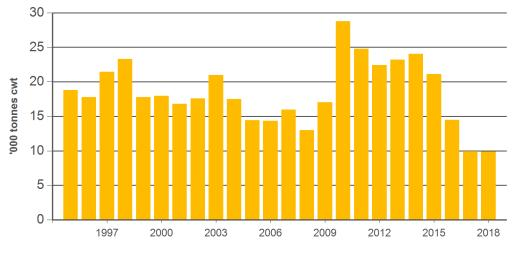
Source: ABS, Prepared by MLA



Australian cattle slaughter and beef production Monthly supply summary July 2018

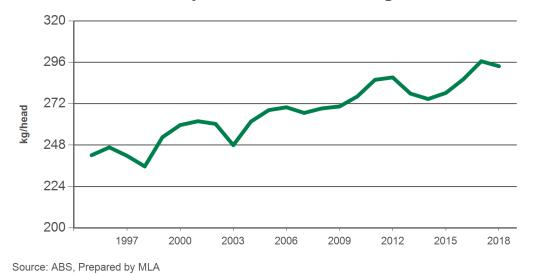


Year-to-July veal production



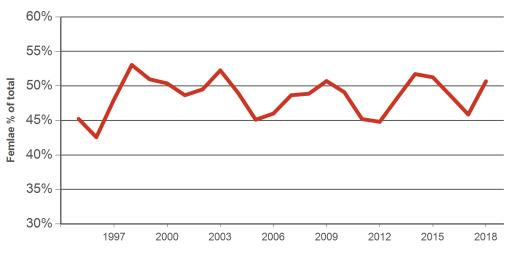
Source: ABS, Prepared by MLA

Year-to-July adult cattle carcase weights



Source: ABS, Prepared by MLA

Year-to-July female % of slaughter



Source: ABS, Prepared by MLA