

Fast Facts

Australia's beef industry

The off-farm value (domestic expenditure plus export value) of the Australian beef and cattle industry was \$16.85 billion in 2016-17 (ABS, MLA estimate).

At the time of publication, figures included in this document were the most up to date available but may be subject to revision.

Herd facts and figures:

- 47,021 agricultural businesses with cattle (ABS Agricultural Commodities 2015-16).
- 25 million head of cattle in Australia as at 30 June 2016 (ABS Agricultural Commodities 2015-16).
- 11.5 million head of beef cows and heifers aged one year and over as at 30 June 2016 (ABS Agricultural Commodities 2015-16).
- The cattle industry involves 55% of all businesses with agricultural activity (ABS Agricultural Commodities 2015-16).

People in the industry:

• Around 200,000 people are employed in the red meat industry, including onfarm production, processing and retail (MISP 2020).

How much is produced?

- In 2016-17, Australia produced approximately 2.07 million tonnes cwt of beef and veal (ABS).
- In 2016-17, 2.7 million grainfed cattle were marketed (feedlot turn-off) 39% of all adult cattle slaughtered.

What is the value of production?

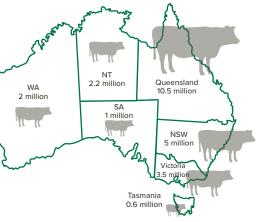
- The gross value of Australian cattle and calf production (including live cattle exports) in 2016-17 is estimated at A\$12.7 billion (ABARES Agricultural commodities June 2017).
- Cattle are estimated to have contributed 20% of the total farm value of A\$62.8 billion in 2016-17 (ABARES Agricultural Commodities June 2017).

Domestic value and consumption:

- Domestic expenditure on beef was approximately A\$8.5 billion in 2016-17 (ABS, MLA estimate).
- Australians ate around 26kg of beef per person in 2016-17 (ABS, DAWR, MLA estimate¹).
- Beef had the highest share of retail sales of any meat in 2016-17, with around 36% share of fresh meat sales (by value). (AC Nielsen HomeScan)
- Beef is the third most popular fresh meat protein consumed through the foodservice industry after chicken and seafood (RIRDC/Fresh Agenda).

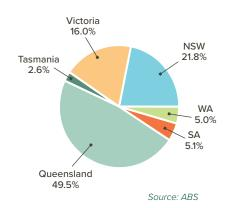
National cattle numbers as at June 2016: 25 million head

2()17

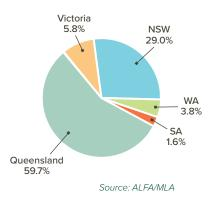


Source: ABS (final estimates 2016)

Australian beef and veal production 2.07 million tonnes cwt (2016-17)



Australian lotfed cattle marketings 2.7 million head (2016-17)



¹ Domestic per capita consumption is calculated by subtracting the volume exported from the volume produced and imported on a carcase weight equivalent basis, and then dividing by the latest ABS Australian population estimate. The long term consumption trend within Australia has been a gradual decline driven by various demographic, social, commercial and other factors. Australians are the sixth-largest consumers of beef in the world (OECD – based on per capita consumption, 2016) and beef remains a very popular meat choice that has pride of place in Australian hearts and minds.

1



ン()1/

Fast Facts

Australia's beef industry

Export value and volume:

- In 2016-17, Australia exported 68% of its total beef and veal production to 77 countries (DAWR, ABS).
- The value of total beef and veal exports in 2016-17 was A\$7.1 billion (ABS/GTA).
- Australian live cattle exports were valued at A\$1.2 billion in 2016-17 (ABS), with 907,965 head exported.

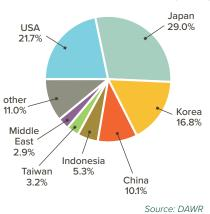
Australia's place in the world:

- Australia has approximately 3% of the world's cattle and buffalo inventory, with India, Brazil and China taking the top three places (USDA 2017).
- Australia produces 3% of the world's beef supply and is the third largest beef • exporter in the world (USDA 2017).

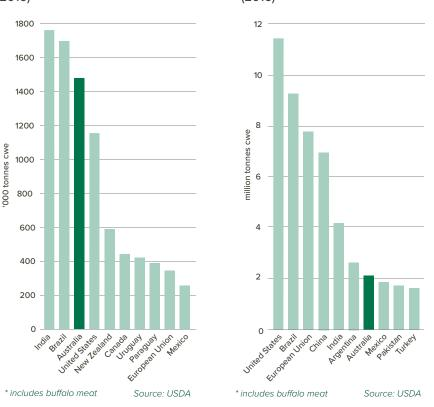
Top ten world beef exporters* (2016)

Top ten beef producing countries* (2016)

Australian beef exports 962,983 tonnes swt (2016-17)

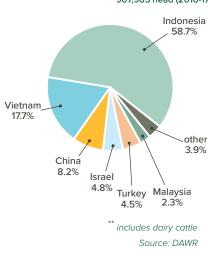


Australian live cattle exports** 907,965 head (2016-17)





All use of MLA publications, reports and information is subject to MLA's Market Report and Information Terms of Use. Please read our terms of use carefully and ensure you are familiar with its content.





Market Information Meat & Livestock Australia Email: marketinfo@mla.com.au

www.mla.com.au/prices-markets

For MLA contact details in your area go to: www.mla.com.au/About-MLA/Contact

Published by Meat & Livestock Australia Limited ABN 39 081 678 364 September 2017 ©Meat & Livestock Australia Limited 2017 ISSN 1837-4689

Please note: The ABS have changed their collection method for the 2015-16 Agricultural Census, excluding

businesses with an Estimated Value of Agricultural

Operations of less than \$40,000.